N-Heterocyclic Carbene-Tricyclohexylphosphine Palladium(II) Complex: Synthesis, Crystal Structure and Application in Suzuki Reaction of Aryl Chlorides

Chen Xu,* Xin-Qi Hao,† Zhen Li,† Lu-Meng Duan,† Zhi-Qiang Wang, Bao-Ming Ji, and Mao-Ping Song†

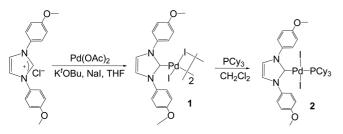
College of Chemistry and Chemical Engineering, Luoyang Normal University, Luoyang, Henan 471022, China *E-mail: xubohan@163.com *Department of Chemistry, Zhengzhou University, Zhengzhou, Henan 450052, China Received June 25, 2012, Accepted July 4, 2012

Key Words : N-Heterocyclic carbene, Tricyclohexylphosphine, Suzuki reaction, Aryl chloride

Palladium-catalyzed coupling reactions such as the Suzuki reaction have become an extremely powerful method for the construction of carbon-carbon bonds.^{1,2} Employing aryl chlorides for this reaction has been a focused because they are cheaper and more available than their bromides and iodide counterparts.³ Recently, great progress has been obtained for this transformation by using palladium(II) complexes associated with bulky and electron-rich phosphine ligands.^{4,5} As an alternative, *N*-heterocyclic carbenes (NHCs) palladium(II) complexes are one of the most active catalysts for the coupling reactions.^{6,7} An earlier work by Herrmann and co-workers reported that mixed palladium(II) complexes [(NHC)Pd(PR₃)I₂] were efficient catalysts for the coupling reactions.⁸ Consequently, many NHC-phosphine palladium(II) complexes have been prepared and studied.⁹⁻¹⁶

In recent years, part of our research effort has focused on the palladium-catalyzed coupling reactions.¹⁷⁻²⁰ In a preliminary communication,²¹ we reported two new *trans/cis* NHC-phosphine palladium(II) complexes, which displayed good activity in the Suzuki reaction of aryl bromides although they were not particularly useful for aryl chlorides. In view of these findings and our continuous interest in the synthesis and application of NHC palladium(II) complexes, we prepared a new NHC-phosphine palladium(II) complex $Pd(IMeo)PCy_3I_2(2)$ (IMeo = 1,3-di-4-methoxyphenylimidazolin-2-ylidene; $PCy_3 = tricyclo-hexylphosphine$) in situ from the reaction of the corresponding iodide-bridged NHC dimer 1 with PCy₃ (Scheme 1) and examined its catalytic activity in the Suzuki reaction. Here, we report that 2 is an extremely effective catalyst for the Suzuki reaction of aryl chlorides.

Complex 2 was prepared according to the published



Scheme 1. Synthesis of 2.

procedures.²¹ It is very soluble in chloroform, dichloromethane and acetone, but insoluble in petroleum ether and *n*hexane. The new complex was characterized by elemental analysis, IR, ¹H NMR. These spectra were well consistent with the title complex. The ¹H NMR spectrum of complex **2** showed only one of signals in a symmetrical environment indicating the exclusive formation of the isomer. For example, the two doublets at δ 7.93 and 6.98 are assigned to the signals of benzene protons of the NHC. The two singlets at δ 7.30 and 3.84 are assigned to the signals of backbone protons (-NCHCHN-) and -OCH₃ of the NHC. The signals of PCy₃ are observed at δ 2.48, 1.75, 1.42, 1.21. Finally, its detailed structure has been determined by X-ray singlecrystal diffraction.

The crystals were obtained by recrystallization from CH_2Cl_2 -petroleum ether solution at room temperature. The molecule is shown in Figure 1. As can be seen, the molecule

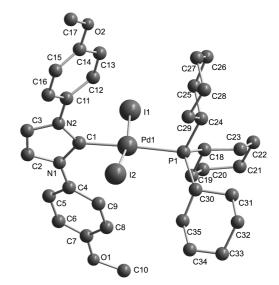


Figure 1. Molecular structure of complex 2. H atoms are omitted for clarity. Selected bond lengths (Å) and angles (°) are as follows (corresponding values for the unshown second structure are given in brackets): Pd(1)-C(1) 2.020(16) [2.008(17)], Pd(1)-P(1) 2.362(5) [2.341(5)], Pd(1)-I(1) 2.625(19) [2.6148(19)], Pd(1)-I(2) 2.626(2) [2.639(2)] and C(1)-Pd(1)-I(2) 85.5(4) [85.0(5)], I(2)-Pd(1)-P(1) 94.23(13) [95.43(13)], P(1)-Pd(1)-I(1) 94.49(13) [95.58(13)], C(1)-Pd(1)-I(1) 86.2(4) [84.2(5)].

Notes

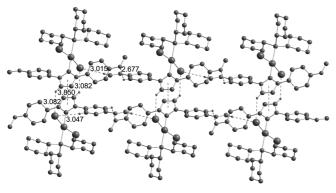


Figure 2. Two-dimensional network structure of complex 2. Nonhydrogen bonding H atoms are omitted for clarity.

of **2** adopts a *trans* configuration of the coordinated phosphine to the C atom of NHC. The Pd atom is in a slightly distorted square-planar environment bonded to the phosphorus atom, the iodine atoms, the C atom of NHC. The Pd–P [2.362(5) Å and 2.341(5) Å] bond lengths of **2** are longer than those of the related NHC-PPh₃ [P(C₆H₄-*p*-Me)₃] palladium(II) complexes [2.3396(9) Å and 2.2782(15) Å] possibly due to the steric bulk of the PCy₃ ligand.²¹ In the crystal of **2** there exist two types of intermolecular C–H···I and C–H···O hydrogen bonds.^{22,23} Furthermore, there also exist intermolecular π – π stacking interactions between the imidazole rings of the two nearest complexes (the interplane distance is about 3.850 Å),²⁴ which link the molecules into a 2D network structure (Figure 2).

In the present study, our initial exploration of the reaction focused on the coupling of chlorobenzene with phenyl boronic acid (Table 1, entries 1-3). Based on our previous experiments in palladium-catalyzed Suzuki reactions,²¹ the reaction was performed under nitrogen atmosphere in di-

Table 1. Suzuki coupling of aryl chlorides with phenyl boronic $acid^a$

Ar—Cl	+	Cat Cs ₂ CO ₃ , dioxane	Ar-
Entry	Ar	Catalyst (mol %)	Yield $(\%)^b$
1	Ph	1(0.25)	trace
2	Ph	1/PCy ₃ (0.25/1)	49
3	Ph	2 (0.5)	99
4 ^{<i>c</i>}	Ph	2 (0.5)	72
5	<i>p</i> -MeC ₆ H ₄	2 (0.5)	95
6	o-MeC ₆ H ₄	2 (0.5)	92
7	<i>p</i> -OMeC ₆ H ₄	2 (0.5)	93
8	o-OMeC ₆ H ₄	2 (0.5)	91
9	$p-NO_2C_6H_4$	2 (0.1)	97
10	p-CNC ₆ H ₄	2 (0.1)	95
11	pyridin-2-yl	2 (0.5)	94
12	pyridin-3-yl	2 (0.5)	89
13	thiophen-2-yl	2 (0.5)	83

^{*a*}Reaction conditions: aryl chlorides (1.0 mmol), PhB(OH)₂ (1.5 mmol), Cs₂CO₃ (1.5 mmol), dioxane (5 mL), 110 °C, 12 h. ^{*b*}Isolated yields. ^{*c*}Using xylene as the solvent, 130 °C.

Bull. Korean Chem. Soc. 2012, Vol. 33, No. 10 3431

oxane in the presence of Cs₂CO₃ as base at 110 °C for 12 h. The dimer 1 and the related NHC-PPh₃ $[P(C_6H_4-p-Me)_3]$ palladium(II) complexes²¹ were almost inactive under the above reaction conditions (entry 1) and the yield was greatly improved by the addition of PCy₃ (49%, entry 2) suggesting that PCy₃ was an excellent ligand for the Suzuki reactions of aryl chlorides. The complex 2 exhibited high activity and produced the coupled product in 99% yield with a catalyst loading of 0.5 mol % (entry 3). Under otherwise conditions using xylene as the solvent⁸ provided the product in 72% yield (entry 4). Similar to the result of chlorobenzene, good yields (91-95%) were also obtained in the cases of electronrich and ortho-substituent aryl chlorides (entries 5-8). For activated aryl chlorides 4-chloronitro-benzene and 4-chlorobenzonitrile, they could be coupled very efficiently with a catalytic loading as low as 0.1 mol % (entries 9-10). In addition, heterocyclic chlorides were also found to be efficient coupling partners in this system (entries 11-13).

In contrast to Suzuki coupling of aryl monochlorides, the double coupling of aryl dichlorides have been relatively less reported.²⁵ In the following experiments, the Suzuki coupling of aryl dichlorides with aryl boronic acids was investigated (Table 2). Complex 2 showed high catalytic activity for the double coupling of 1,4-dichlorobenzene, the teraryl derivatives were isolated in high yields (87-92%) by using a 3 equimolar amount of aryl boronic acids and catalyst loading of 1 mol % (entries 1-3). However, the vields (62-73%) of the double coupling reactions of 1.4dichlorobenzene with heteroarylboronic acids are lower than those of aryl boronic acids (entries 4-6). It is known that palladium-catalyzed Suzuki reaction of heterocyclic chlorides with aryl boronic acids was an extremely practical method in synthesis for the substituted heterocyclic compound.²⁶⁻²⁸ When heterocyclic dichlorides such as 2,6-dichloropyridine was employed, the coupling of aryl boronic acids could proceed in 85-95% good yields (entries 7-9). Finally, the

Table 2. Suzuki coupling of aryl dichlorides with aryl boronic acids catalyzed by 2^{a}

CI—Ar—CI	+ Ar ₁ B(OH) ₂	Cat 2 Cs ₂ CO ₃ , dioxane	Ar ₁ —Ar—Ar ₁
Entry	Ar	Ar_1	Yield $(\%)^b$
1	1,4-C ₆ H ₄	Ph	87
2	$1,4-C_6H_4$	<i>p</i> -tolyl	89
3	$1,4-C_6H_4$	<i>p</i> -OMeC ₆ H ₄	92
4	$1,4-C_6H_4$	pyridin-4-yl	73
5	$1,4-C_6H_4$	pyridin-3-yl	68
6	$1,4-C_6H_4$	thiophen-2-yl	62
7	2,6-pyridyl	Ph	93
8	2,6-pyridyl	<i>p</i> -tolyl	95
9	2,6-pyridyl	pyridin-4-yl	85
10	4,6-pyrimidyl	Ph	97
11	4,6-pyrimidyl	p-FC ₆ H ₄	91

^aReaction conditions: aryl dichlorides (1.0 mmol), PhB(OH)₂ (3.0 mmol), Cs₂CO₃ (3.0 mmol), dioxane (5 mL), 110 °C, 12 h. ^bIsolated yields.

3432 Bull. Korean Chem. Soc. 2012, Vol. 33, No. 10

couplings of 4,6-dichloropyrimidine with aryl boronic acids also gave excellent yields (entries 10-11).

In conclusion, we have prepared and characterized a new NHC-phosphine palladium(II) complex **2**. Its catalytic activity was evaluated in the Suzuki reaction. **2** was found to be very efficient catalyst for this reaction of aryl chlorides.

Experimental Section

Materials and Measurement. The dimer **1** was prepared according to published procedures.¹⁶ All other chemicals were used as purchased. Elemental analyses were determined with a Thermo Flash EA 1112 elemental analyzer. IR spectra were collected on a Bruker VECTOR22 spectrophotometer using KBr pellets. ¹H NMR spectra were recorded on a Bruker DPX-400 spectrometer in CDCl₃ with TMS as an internal standard. Crystallographic data were collected on a Bruker SMART APEX-II CCD diffractometer. **CCDC** reference number 886745 for **2**. The data can be obtained free of charge from The Cambridge Crystallographic Data Centre *via* www.ccdc.cam.ac.uk/data request/cif.

Pd[(C₃N₂H₂)-(C₆H₄-OCH₃)₂]PCy₃I₂ (2): A solution of 1 (0.1 mmol) and ligand PCy₃ (0.22 mmol) in CH₂Cl₂ (10 mL) was stirred at room temperature for 1 hour. The product was separated by passing through a short silica gel column with CH₂Cl₂ as eluent. The second band was collected and afforded complex 2. Yield 70%. IR (KBr, cm⁻¹): 2922, 2847, 1614, 1513, 1459, 1441, 1343, 1287, 1251, 1174, 1089, 1028, 941, 915, 835, 736, 688. ¹H NMR (400 MHz, CDCl₃) δ 7.93 (d, *J* = 8.4 Hz, 4H, Ar-H), 7.30 (s, 2H, NCHCHN), 6.98 (d, *J* = 8.4 Hz, 4H, Ar-H), 3.84 (s, 6H, -OCH₃), 2.48 (m, 3H, P(C*H*C₅H₁₀)₃), 1.75 (m, 15H, P(C₆H₁₁)₃), 1.42 (m, 6H, P(C₆H₁₁)₃), 1.21 (m, 9H, P(C₆H₁₁)₃). Anal. Calc. for C₃₅H₄₉I₂N₂O₂PPd: C, 45.64; H, 5.36; N, 3.04. Found: C, 45.89; H, 5.17; N, 3.23.

General Procedure for the Coupling Reaction of Aryl Chlorides. In a Schlenk tube, a mixture of the prescribed amount of catalyst, aryl chloride (1.0 mmol), aryl boronic acid (1.5-3.0 mmol) and the selected Cs_2CO_3 (1.5-3.0 mmol) in solvent (5 mL) was evacuated and charged with nitrogen. The reaction mixture was then placed in an oil bath and heated at 110 °C for 12 h. After being cooled, the mixture was extracted with dry diethyl ether and evaporated, the pure products were isolated by flash chromatography on silica gel and identified by comparing melting points or ¹H NMR spectra.

Acknowledgments. We are grateful to the National Natural

Science Foundation of China (No. 20902043) and Luoyang Tackle Key Problem of Science and Technology (No. 1001060A) for financial support of this work.

References

- 1. Suzuki, A. J. Organomet. Chem. 2002, 653, 83.
- Phan, N. T. S.; Sluys, M. V. D.; Jones, C. W. Adv. Synth. Catal. 2006, 348, 609.
- 3. Littke, A. F.; Fu, G. C. Angew. Chem. Int. Ed. 2002, 41, 6338.
- 4. Altman, R. A.; Buchwald, S. L. Nature Protocols 2007, 2, 3115.
- 5. Fu, G. C. Acc. Chem. Res. 2008, 41, 1555.
- Scott, N. M.; Nolan, S. P. *N-Heterocyclic Carbenes in Synthesis*; Wiley-VCH: Weinheim, 2006.
- 7. Fortman, G. C.; Nolan, S. P. Chem. Soc. Rev. 2011, 40, 5151.
- Herrmann, W. A.; Böhm, V. P. W.; Gstöttmayt, C. W. K.; Grosche, M.; Reisinger, C. P.; Weskamp, T. J. Organomet. Chem. 2001, 617-618, 616.
- 9. Touré, B. B.; Lane, B. S.; Sames, D. Org. Lett. 2006, 8, 1979.
- Baker, M. V.; Brown, D. H.; Hesler, V. J.; Skelton, B. W.; White, A. H. Organometallics 2007, 26, 250.
- Magill, A. M.; Yates, B. F.; Cavell, K. J.; Skelton, B. W.; White, A. H. Dalton Trans. 2007, 3398.
- Liao, C. Y.; Chan, K. T.; Tu, C. Y.; Chang, Y. W.; Hu, C. H.; Lee, H. M. Chem. Eur. J. 2009, 15, 405.
- 13. Mesnager, J.; Lammel, P.; Jeanneau, E.; Pinel, C. Appl. Catal. A: Gen. 2009, 368, 22.
- Fantasia, S.; Egbert, J. D.; Jurèík, V.; Cazin, C. S. J.; Jacobsen, H.; Cavallo, L.; Heinekey, D. M.; Nolan, S. P. *Angew. Chem. Int. Ed.* 2009, 48, 5182.
- Ellul, C. E.; Reed, G.; Mahon, M. F.; Pascu, S. I.; Whittlesey, M. K. Organometallics 2010, 29, 4097.
- Cai, X.; Majumdar, S.; Fortman, G. C.; Cazin, C. S. J.; Slawin, A. M. Z.; Lhermitte, C.; Prabhakar, R.; Germain, M. E.; Palluccio, T.; Nolan, S. P.; Rybak-Akimova, E. V.; Temprado, M.; Captain, B.; Hoff, C. D. J. Am. Chem. Soc. 2011, 133, 1290.
- Xu, C.; Wang, Z. Q.; Fu, W. J.; Lou, X. H.; Li, Y. F.; Cen, F. F.; Ma, H. J.; Ji, B. M. Organometallics 2009, 28, 1909.
- Xu, C.; Zhang, Y. P.; Wang, Z. Q.; Fu, W. J.; Hao, X. Q.; Xu, Y.; Ji, B. M. Chem. Commun. 2010, 6852.
- Xu, C.; Wang, Z. Q.; Li, Z.; Wang, W. Z.; Hao, X. Q.; Fu, W. J.; Gong, J. F.; Ji, B. M.; Song, M. P. Organometallics **2012**, *31*, 798.
- Xu, C.; Duan, L. M.; Li, Z.; Li, H. M.; Lou, X. H.; Wang, Z. Q.; Fan, Y. T. *Bull. Korean. Chem. Soc.* 2012, *33*, 1794.
- Xu, C.; Hao, X. Q.; Li, Z.; Dong, X. M.; Duan, L. M.; Wang, Z. Q.; Ji, B. M.; Song, M. P. *Inorg. Chem. Commun.* **2012**, *17*, 34.
- Brammer, L.; Bruton, E. A.; Sherwood, P. Cryst. Growth Des. 2001, 1, 277.
- 23. Nangia, A. CrystEngComm 2002, 4, 93.
- 24. Janiak, C. Dalton Trans. 2000, 3885.
- 25. Kotha, S.; Lahiri, K.; Kashinath, D. Tetrahedron 2002, 58, 9633.
- 26. Rossi, R.; Bellina, F.; Lessi, M. Adv. Synth. Catal. 2012, 354, 1181.
- 27. Handy, S. T.; Wilson, T.; Muth, A. J. Org. Chem. 2007, 72, 8496.
- Qing, F. L.; Wang, R. W.; Li, B. H.; Zheng, X.; Meng, W. D. J. Fluorine Chem. 2003, 120, 21.