

Mechanical and electrical properties of epoxy resin/ epoxidized castor oil/carbon fiber cloth composites

Fan-Long Jin^{1,*}, Heng Zhang¹, Shan-Shan Yao¹ and Soo-Jin Park^{2,*}

¹Department of Polymer Materials, Jilin Institute of Chemical Technology, Jilin City 132022, China ²Department of Chemistry, Inha University, Incheon 22212, Korea

Article Info

Received 13 January 2017 Accepted 21 January 2017

*Corresponding Author

E-mail: jinfanlong@163.com sjpark@inha.ac.kr Tel: +86-432-62185319 +82-32-876-7234

Open Access

DOI: http://dx.doi.org/ 10.5714/CL.2017.22.105

This is an Open Access article distributed under the terms of the Creative Commons Attribution Non-Commercial License (http://creativecommons.org/licenses/ by-nc/3.0/) which permits unrestricted non-commercial use, distribution, and reproduction in any medium, provided the original work is properly cited.



http://carbonlett.org pISSN: 1976-4251 eISSN: 2233-4998

Copyright © Korean Carbon Society

Carbon fibers (CFs) have a unique combination of outstanding mechanical, physical, and chemical properties and are among the materials most frequently used in the preparation of a large variety of composites [1-5]. CF-reinforced polymer composites have been widely used in many advanced technological fields, such as aerospace, engineering, sporting goods, automobiles, and marine industry during the past few decades due to their excellent properties, including high strength-to-weight ratios, light weight, high thermal and electrical conductivity, and relative ease of processing [6-10].

However, CFs have poor wettability and adsorption when used with most polymer matrices to make CF-reinforced composites because pristine CFs have chemically inert surfaces and low surface energy. Thus, the properties of the composites are determined not only by the CFs and the polymer matrix, but also by the interface and interphase formed between the two constituents. In general, interfacial adhesion is dominated by the surface properties of CFs (roughness, porosity, functional groups) and the chemical character of the matrix. Favorable interfacial adhesion can efficiently transfer stress from the matrix to the CFs. This plays a major role in determining the mechanical performance and reliability of the composites [11-14].

Various surface modification techniques have been developed to increase the number of surface functional groups and thus enhance the interactions and/or adhesion between the CFs and the matrix. Different surface treatment methods have been used: gas-phase, wet chemical, or electrochemical oxidation, ozone treatment, polymer coating (sizing), and plasma treatment [15-17]. These treatments of CFs improve the interfacial bonding of the final composites to some extent, but unfortunately require high energy consumption. Moreover, during the manufacturing process, commercial CFs are always coated with a sizing layer (epoxy resin) after surface chemical treatment. The epoxy coatings on the surfaces of the CFs are often not removed during the fabrication of CF-reinforced polymer composites. The sizing agents can alter the surface properties of the CFs, as well as their wettability and chemical reactions with the polymer matrix [18-20]. The epoxy matrix in the composite provides bulk and enables the transfer of loads between fibers. The diglycidylether of bisphenol A (DGEBA) is the most commonly used epoxy resin. However, the DGEBA matrix is relatively brittle and has little tensile strength. Therefore, many epoxy resin formulations need to be toughened [21,22].

Thermally latent initiators are inert under normal conditions, i.e., at ambient temperature and light, and become active only under external stimulation such as heating or photoirradiation. Therefore, a thermally latent initiator can easily control the initiation and curing process of an epoxy system, which is desirable for the enhancement of both pot life and handling of epoxy resins [23-26].

In this study, we prepared CF-reinforced epoxy composites using DGEBA as a matrix, epoxidized castor oil (ECO) as a reactive diluent, and carbon fiber cloth (CFC) as a reinforcing agent. We investigated mechanical and electrical properties of the DGEBA/ECO/CFC composites using a universal testing machine, an Izod impact tester, and a direct current (DC) resistance tester.

The epoxy resin used in this study was DGEBA (E-51) supplied by Feicheng Deyuan Chemical Co., Ltd. of China, which had an epoxide equivalent weight (EEW) of 185–208 g/

eq. ECO was synthesized in our lab [23,25,27]. CFC (K12) was purchased from Jilin Jiyan High-Tech Fibers Co., Ltd., (China) and was sized with epoxy resin. The thermally latent initiator *N*-benzylpyrazinium hexafluoroantimonate (BPH) was synthesized as in our previous work [24]. Hydroxyl multi-wall carbon nanotubes (CNTs) (MH5 111216) were supplied by the Chengdu Organic Chemicals Co., Ltd. of the Chinese Academy of Sciences and had diameters of 20–30 nm, lengths of 10–30 m, and OH content of 1.76 wt%.

The ECO was synthesized as follows: castor oil (30 g), glacial acetic acid (4.5 g), and phosphoric acid (0.3 g) were loaded into in a round, four-necked 250 mL flask equipped with a mechanical stirrer, thermocouple, and reflux condenser. The mixture was heated to a constant temperature of 70°C. Then, 30% H_2O_2 (24 g) was slowly added to the flask and allowed to react at 70°C for 4 h. After the reaction was complete, the crude product was filtered and washed with a distilled water and then distilled in a vacuum oven at 70°C for 1 h (yield 81%; EEW 510–520 g/eq; Mn 1411 g/mol; Mw 1518 g/mol; hydroxyl number per molecule, 2.8).

The BPH was synthesized as follows: a solution of pyrazine (2.4 g) in acetonitrile (15 mL) was added to benzyl bromide (6.16 g) and the mixture was stirred and allowed to react at room temperature for 4 days. The precipitated solid was collected by filtration and washed with benzene. The solid product was dried in a vacuum and added to a solution of NaSbF₆ in H₂O (25 g). The mixture was then stirred for 30 min. The anion exchange product was filtered and washed with ether and then dried in a vacuum. The resulting product was re-crystallized from methanol, and white crystals were obtained (yield 73%).

Non-sized CFCs were prepared as follows: to remove the sizing agent from CFC surfaces, the CFCs were heated in acetone solvent at 75° C for 10 h.

The DGEBA/ECO/CFC composites were prepared as shown in Table 1. The designated amounts of DGEBA and ECO were mixed and heated in an oil bath at 80°C for 30 min, after which 1wt% BPH was added. The mixture was stirred and degassed in a vacuum oven. The mixture was injected into a preheated mold in which a specific amount of CFC had been placed. The mold was compression-cured at temperatures ranging from 120 to 180°C and a pressure of 4 MPa. The specimens were cut to suitable dimensions for mechanical tests.

The flexural tests were performed using a universal testing

Table 1. Preparation conditions of DGEBA/ECO/CFC composites					
Sample	DGEBA (wt%)	ECO (wt%)	CFC	CFC amount (layer)	
А	80	20	-	0	
В	80	20	Non-sized CFC	2	
С	80	20	Sized CFC	2	
D	80	20	Sized CFC	3	
Е	80	20	Sized CFC	4	
F	80	20	Sized CFC	5	

DGEBA, diglycidylether of bisphenol A; ECO, epoxidized castor oil; CFC, carbon fiber cloth.

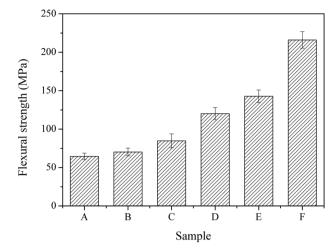


Fig. 1. Flexural strength of DGEBA/ECO/CFC composites as a function of the amount of CFC. DGEBA, diglycidylether of bisphenol A; ECO, epoxidized castor oil; CFC, carbon fiber cloth; CNTs, carbon nanotubes.

machine (Instron Model WDW3010, Korea) according to GB/T 9341-2000 with a three-point bend configuration. The sample size was $5 \times 10 \times 100$ mm³. Impact strength tests were performed using an Izod impact tester pursuant to GB/T 1843-2008. The specimen size was $4 \times 10 \times 80$ mm³. The resistivity was measured at room temperature using a DC resistance tester (AST10A) pursuant to GB/T 24525-2009. The sample size was $5 \times 50 \times 50$ mm³.

The DGEBA/ECO/CFC composites were prepared via a hot melt lay-up plus a compression-curing process, and their mechanical and electrical properties were investigated. Fig. 1 shows the flexural strength of the DGEBA/ECO/CFC composites as a function of the amount of CFC incorporated. The flexural strength increased slightly from 64.4 to 70.4 MPa when 2 layers of non-sized CFC were used. This was due to poor wettability between the CFCs and the epoxy matrix. In contrast, the flexural strength increased from 64.4 to 84.6 MPa as the amount of CFC increased from 0 to 2 layers, and further increased from 84.6 to 142.7 MPa as the amount of CFC increased from 2 to 4 layers. The flexural strength further increased from 142.7 to 216 MPa when the amount of CFC was increased from 4 to 5 layers. These results can be explained as follows: epoxy sizing confers on the CFC an equivalent electron donor and acceptor character, which enhances the wettability of the CFCs by DGEBA, resulting in improved interfacial adhesion between the CFCs and the epoxy matrix [28,29].

Fig. 2 presents the impact strength of the DGEBA/ECO/CFC composites as a function of CFC amount. As shown in Fig. 2, the neat DGEBA was very brittle, exhibiting an impact strength of 2.8 kJ/m². The impact strength increased slightly from 2.8 to 4.2 MPa when 2 layers of non-sized CFC were used. In contrast, the impact strengths of the composites containing 2, 3, 4, and 5 layers of CFC were 8.9 times higher at 28.2 kJ/m², 16.4 times higher at 49.6 kJ/m², 24.6 times higher at 73.0 kJ/m², and 32.3 times higher at 95.1 kJ/m², respectively. When the composites are under load, their strong interface can effectively transfer load from the matrix to the CFC, which can efficiently absorb the fracture energy, resulting in increases in the impact strengths

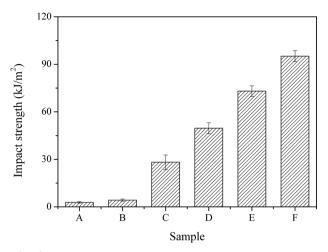


Fig. 2. Impact strength of DGEBA/ECO/CFC composites as a function of the amount of CFC. DGEBA, diglycidylether of bisphenol A; ECO, epoxidized castor oil; CFC, carbon fiber cloth; CNTs, carbon nanotubes.

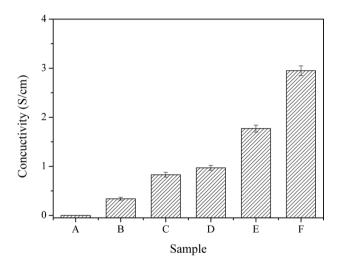


Fig. 3. Conductivity of DGEBA/ECO/CFC composites as a function of the amount of CFC. DGEBA, diglycidylether of bisphenol A; ECO, epoxidized castor oil; CFC, carbon fiber cloth; CNTs, carbon nanotubes.

of the DGEBA/ECO/CFC composites [30-32].

Fig. 3 shows the electrical conductivities of DGEBA/ECO/ CFC composites as a function of the amount of CFC included. The conductivity increased slightly from 0 to 0.34 S/cm when 2 layers of non-sized CFC were used. In contrast, the conductivity increased from 0 to 0.97 S/cm as the amount of CFC increased from 0 to 3 layers and then further increased from 0.97 to 2.95 S/cm when the amount of CFC was increased from 3 to 5 layers. These results can be attributed to the high electrical conductivity of CFs (10³ S/cm) [33].

We investigated the effects of the use of CNTs as conductive fillers on the mechanical and electrical properties of DGEBA/ ECO/CFC composites, and the results are shown in Table 2. The flexural and impact strengths of the composite increased slightly with the addition of CNTs. The results indicate that the fiber– matrix interface was not weakened by the addition of CNTs [14,18,34].

Table 2. Mechanical and electrical properties of DGEBA/ECO/ CFC composites before and after addition of CNTs (4 layers of CFC)					
CNTs (wt%)	Flexural strength (MPa)	Impact strength (kJ/m ²)	Conductivity (S/cm)		
0	142.7±2.2	73.1±3.3	1.77±0.07		
0.5	153.5±2.4	74.7±3.4	2.38±0.08		

Values are presented as mean±standard deviation.

DGEBA, diglycidylether of bisphenol A; ECO, epoxidized castor oil; CFC, carbon fiber cloth; CNTs, carbon nanotubes.

The conductivity of a DGEBA/ECO/CFC composite containing 4 layers of CFC and 0.5 wt% CNTs was 2.38 S/ cm, which was 34% higher than that of DGEBA/ECO/CFC composite containing 4 layers of CFC. This was due to the high electrical conductivity of CNTs (10⁴ S/cm). These results indicate that the electrical conductivity was significantly enhanced by the addition of a small amount of CNTs (0.5 wt%) to the DGEBA/ECO/CFC composites [35,36].

In summary, the DGEBA/ECO/CFC composites were prepared and their mechanical and electrical properties were investigated using several techniques. The flexural strength and impact strength of the composites were slightly increased by the addition of non-sized CFCs. The flexural strength and impact strength of the composites increased significantly with the amount of CFC included. When 5 layers of CFC were used, the flexural strength and impact strength of the composites increased of neat DGEBA. The electrical conductivity of the composites increased with the addition of CFC. The addition of a small amount of CNTs (0.5 wt%) to the DGEBA/ECO/CFC composites significantly enhanced their electrical conductivities without affecting their mechanical properties.

Conflict of Interest

No potential conflict of interest relevant to this article was reported.

Acknowledgements

This research was supported by The Leading Human Resource Training Program of Regional Neo industry through the National Research Foundation of Korea (NRF) funded by the Ministry of Science, ICT and Future Planning (NRF-2016H1D5A1909732) and the Industrial Strategic Technology Development Program (10050953) funded by the Ministry of Trade, Industry & Energy (MI, Korea).

References

 Brocks T, Cioffi MOH, Voorwald HJC. Effect of fiber surface on flexural strength in carbon fabric reinforced epoxy composites. Appl Surf Sci, 274, 210 (2013). https://doi.org/10.1016/j. apsusc.2013.03.018.

- [2] Xu Z, Chen L, Huang Y, Li J, Wu X, Li X, Jiao Y. Wettability of carbon fibers modified by acrylic acid and interface properties of carbon fiber/epoxy. Eur Polym J, 44, 494 (2008). https://doi. org/10.1016/j.eurpolymj.2007.11.021.
- [3] Jin FL, Lee SY, Park SJ. Polymer matrices for carbon fiber-reinforced polymer composites. Carbon Lett, 14, 76 (2013). https://doi. org/10.5714/CL.2013.14.2.076.
- [4] Guo H, Huang Y, Liu L, Shi X. Effect of epoxy coatings on carbon fibers during manufacture of carbon fiber reinforced resin matrix composites. Mater Des, **31**, 1186 (2010). https://doi.org/10.1016/j. matdes.2009.09.034.
- [5] Jin FL, Park SJ. Preparation and characterization of carbon fiberreinforced thermosetting composites: a review. Carbon Lett, 16, 67 (2015). https://doi.org/10.5714/CL.2015.16.2.067.
- [6] Kandare E, Khatibi AA, Yoo S, Wang R, Ma J, Olivier P, Gleizes N, Wang CH. Improving the through-thickness thermal and electrical conductivity of carbon fibre/epoxy laminates by exploiting synergy between graphene and silver nano-inclusions. Compos Part A Appl Sci Manuf, 69, 72 (2015). https://doi.org/10.1016/j. compositesa.2014.10.024.
- [7] Kwon DJ, Wang ZJ, Choi JY, Shin PS, DeVries KL, Park JM. Interfacial evaluation of carbon fiber/epoxy composites using electrical resistance measurements at room and a cryogenic temperature. Compos Part A Appl Sci Manuf, 72, 160 (2015). https://doi.org/10.1016/j.compositesa.2015.02.007.
- [8] Liu Y, Liu J, Jiang Z, Tang T. Chemical recycling of carbon fibre reinforced epoxy resin composites in subcritical water: synergistic effect of phenol and KOH on the decomposition efficiency. Polym Degrad Stab, 97, 214 (2012). https://doi.org/10.1016/j. polymdegradstab.2011.12.028.
- [9] Yao L, Li M, Wu Q, Dai Z, Gu Y, Li Y, Zhang Z. Comparison of sizing effect of T700 grade carbon fiber on interfacial properties of fiber/BMI and fiber/epoxy. Appl Surf Sci, 263, 326 (2012). https:// doi.org/10.1016/j.apsusc.2012.09.054.
- [10] Ma Q, Gu Y, Li M, Wang S, Zhang Z. Effects of surface treating methods of high-strength carbon fibers on interfacial properties of epoxy resin matrix composite. Appl Surf Sci, 379, 199 (2016). https://doi.org/10.1016/j.apsusc.2016.04.075.
- [11] Li M, Liu H, Gu Y, Li Y, Zhang Z. Effects of carbon fiber surface characteristics on interfacial bonding of epoxy resin composite subjected to hygrothermal treatments. Appl Surf Sci, 288, 666 (2014). https://doi.org/10.1016/j.apsusc.2013.10.093.
- [12] Irshidat MR, Al-Saleh MH, Al-Shoubaki M. Using carbon nanotubes to improve strengthening efficiency of carbon fiber/ epoxy composites confined RC columns. Compos Struct, 134, 523 (2015). https://doi.org/10.1016/j.compstruct.2015.08.108.
- [13] Zhang Q, Wu J, Gao L, Liu T, Zhong W, Sui G, Zheng G, Fang W, Yang X. Dispersion stability of functionalized MWCNT in the epoxy–amine system and its effects on mechanical and interfacial properties of carbon fiber composites. Mater Des, 94, 392 (2016). https://doi.org/10.1016/j.matdes.2016.01.062.
- [14] Kim MT, Rhee KY, Lee JH, Hui D, Lau AKT. Property enhancement of a carbon fiber/epoxy composite by using carbon nanotubes. Compos Part B Eng, 42, 1257 (2011). https://doi.org/10.1016/j. compositesb.2011.02.005.
- [15] Fang C, Wang J, Zhang T. Interlaminar improvement of carbon fiber/epoxy composites via depositing mixture of carbon nanotubes and sizing agent. Appl Surf Sci, **321**, 1 (2014). https://doi. org/10.1016/j.apsusc.2014.09.170.

- [16] Wang C, Ji X, Roy A, Silberschmidt VV, Chen Z. Shear strength and fracture toughness of carbon fibre/epoxy interface: effect of surface treatment. Mater Des, 85, 800 (2015). https://doi. org/10.1016/j.matdes.2015.07.104.
- [17] Borooj MB, Shoushtari AM, Haji A, Sabet EN. Optimization of plasma treatment variables for the improvement of carbon fibres/ epoxy composite performance by response surface methodology. Compos Sci Technol, **128**, 215 (2016). https://doi.org/10.1016/j. compscitech.2016.03.020.
- [18] Zhang J, Deng S, Wang Y, Ye L, Zhou L, Zhang Z. Effect of nanoparticles on interfacial properties of carbon fibre–epoxy composites. Compos Part A Appl Sci Manuf, 55, 35 (2013). https:// doi.org/10.1016/j.compositesa.2013.08.005.
- [19] Dai Z, Shi F, Zhang B, Li M, Zhang Z. Effect of sizing on carbon fiber surface properties and fibers/epoxy interfacial adhesion. Appl Surf Sci, 257, 6980 (2011). https://doi.org/10.1016/j. apsusc.2011.03.047.
- [20] He H, Li K, Gao F. Improvement of the bonding between carbon fibers and an epoxy matrix using a simple sizing process with a novolac resin. Constr Build Mater, **116**, 87 (2016). https://doi. org/10.1016/j.conbuildmat.2016.04.125.
- [21] Davis DC, Wilkerson JW, Zhu J, Hadjiev VG. A strategy for improving mechanical properties of a fiber reinforced epoxy composite using functionalized carbon nanotubes. Compos Sci Technol, 71, 1089 (2011). https://doi.org/10.1016/j. compscitech.2011.03.014.
- [22] Sprenger S, Kothmann MH, Altstaedt V. Carbon fiber-reinforced composites using an epoxy resin matrix modified with reactive liquid rubber and silica nanoparticles. Compos Sci Technol, 105, 86 (2014). https://doi.org/10.1016/j.compscitech.2014.10.003.
- [23] Jin FL, Park SJ. Thermomechanical behavior of epoxy resins modified with epoxidized vegetable oils. Polym Int, 57, 577 (2008). https://doi.org/10.1002/pi.2280.
- [24] Jin FL, Park SJ. Fracture toughness of difunctional epoxy resin/ thermally latent initiator system modified with polyesters. J Ind Eng Chem, 14, 564 (2008). https://doi.org/10.1016/j.jiec.2008.04.003.
- [25] Chen JL, Jin FL, Park SJ. Thermal stability and impact and flexural properties of epoxy resins/epoxidized castor oil/nano-CaCO₃ ternary systems. Macromol Res, 18, 862 (2010). https:// doi.org/10.1007/s13233-010-0911-4.
- [26] Zhu L, Jin FL, Park SJ. Thermal stability and fracture toughness of epoxy resins modified with epoxidized castor oil and Al₂O₃ nanoparticles. Bull Korean Chem Soc, **33**, 2513 (2012). https://doi. org/10.5012/bkcs.2012.33.8.2513.
- [27] Park SJ, Jin FL, Lee JR, Shin JS. Cationic polymerization and physicochemical properties of a biobased epoxy resin initiated by thermally latent catalysts. Eur Polym J, 41, 231 (2005). https://doi. org/10.1016/j.eurpolymj.2004.09.011.
- [28] Zhao JL, Fu T, Han Y, Xu KW. Reinforcing hydroxyapatite/ thermosetting epoxy composite with 3-D carbon fiber fabric through RTM processing. Mater Lett, 58, 163 (2004). https://doi. org/10.1016/S0167-577X(03)00437-3.
- [29] Yadav SN, Kumar V, Verma SK. Fracture toughness behaviour of carbon fibre epoxy composite with Kevlar reinforced interleave. Mater Sci Eng B, 132, 108 (2006). https://doi.org/10.1016/j. mseb.2006.02.026.
- [30] Park SJ, Kim MH, Lee JR, Choi S. Effect of fiber–polymer interactions on fracture toughness behavior of carbon fiberreinforced epoxy matrix composites. J Colloid Interface Sci, 228,

287 (2000). https://doi.org/10.1006/jcis.2000.6953.

- [31] Zhao F, Huang Y. Improved interfacial properties of carbon fiber/epoxy composites through grafting polyhedral oligomeric silsesquioxane on carbon fiber surface. Mater Lett, 64, 2742 (2010). https://doi.org/10.1016/j.matlet.2010.08.074.
- [32] Dong W, Liu HC, Park SJ, Jin FL. Fracture toughness improvement of epoxy resins with short carbon fibers. J Ind Eng Chem, 20, 1220 (2014). https://doi.org/10.1016/j.jiec.2013.06.053.
- [33] Tsotra P, Friedrich K. Electrical and mechanical properties of functionally graded epoxy-resin/carbon fibre composites. Compos Part A Appl Sci Manuf, 34, 75 (2003). https://doi.org/10.1016/ S1359-835X(02)00181-1.
- [34] Ashrafi B, Guan J, Mirjalili V, Zhang Y, Chun L, Hubert P, Simard B, Kingston CT, Bourne O, Johnston A. Enhancement of mechanical performance of epoxy/carbon fiber laminate composites using single-walled carbon nanotubes. Compos Sci Technol, 71, 1569 (2011). https://doi.org/10.1016/j.compscitech.2011.06.015.
- [35] Jin FL, Park SJ. A review of the preparation and properties of carbon nanotubes-reinforced polymer compositess. Carbon Lett, 12, 57 (2011). https://doi.org/10.5714/CL.2011.12.2.057.
- [36] Jin FL, Park SJ. Recent advances in carbon-nanotube-based epoxy composites. Carbon Lett, 14, 1 (2013). https://doi.org/10.5714/ CL.2012.14.1.001.