Food Science of Animal Resources

Food Sci. Anim. Resour. 2024 March 44(2):464~482 DOI https://doi.org/10.5851/kosfa.2024.e3

ARTICLE

Impact of Humectants on Physicochemical and Functional Properties of Jerky: A Meta-Analysis

Shine Htet Aung^{1,2} and Ki-Chang Nam^{1,*}

¹Department of Animal Science and Technology, Sunchon National University, Suncheon 57922, Korea ²Department of Zoology, Kyaukse University, Kyaukse 05151, Myanmar

Abstract This study aimed to determine the effects of humectants on moisture content, water activity, tenderness, color, microbiological analysis, protein denaturation, and oxidation of jerky. A thorough search for papers published in scientific journals that examined the impacts of humectants on jerky was carried out using Web of Science, Google Scholar, PubMed, and Science Direct. Only 14 studies matched inclusion requirements. They were used in the meta-analysis to synthesise quantitative findings. In the current investigation, jerky produced with beef, poultry, goat, or pork was used. The standardised mean difference (SMD) between treatments with humectants and controls was examined to investigate the effects of humectants using random-effects models. Heterogeneity was investigated using meta-regression. A subgroup analysis was carried out for significant factors. Results revealed that the addition of humectants had no significant impact on water activity, pH, fat, ash, CIE L*, or CIE a* (p>0.05). However, humectant addition significantly increased moisture (SMD=1.28, p<0.05), CIE b* (SMD=1.67, p<0.05), and overall acceptability (SMD=1.73, p<0.05). It significantly decreased metmyoglobin (SMD=-0.96, p<0.05), shear force (SMD=-0.84, p<0.05), and protein (SMD=-1.61, p<0.05). However, it was difficult to get a firm conclusion about how humectants affected the myofibrillar fragmentation index, total plate count, and 2thiobarbituric acid-reactive substances because there were fewer than ten studies. To sum up, the proper use of humectants in jerky demands careful attention to both type and quantity, needing a delicate balancing act with other contributing factors.

Keywords jerky, humectants, meta-analysis, meta-regression, subgroup analysis

Introduction

Jerk is a popular traditional snack food around the world. It is highly nutritious (low fat and high protein) with a long shelf-life due to its low water activity and lack of refrigeration requirements during market distribution (Allen et al., 2007). In addition, jerky is a flexible food item that may be produced from a range of meats, including beef, pork, chicken, turkey, and even fish (Han et al., 2007). Due to its adaptability, jerky can be enjoyed by a variety of consumers with various dietary preferences and

© KoSFA. This is an open access article distributed under the terms of the Creative Commons Attribution Non-Commercial License (http://creativecommons.org/licences/by-nc/3.0) which permits unrestricted non-commercial use, distribution, and reproduction in any medium, provided the original work is properly cited.

OPEN ACCESS

'SAR

1978

Received	November 21, 2023
Revised	January 2, 2024
Accepted	January 3, 2024

*Corresponding author : Ki-Chang Nam Department of Animal Science and Technology, Sunchon National University, Suncheon 57922, Korea Tel: +82-61-750-3231 Fax: +82-61-750-3231 E-mail: kichang@scnu.kr

*ORCID

Shine Htet Aung https://orcid.org/0000-0002-9470-0141 Ki-Chang Nam https://orcid.org/0000-0002-2432-3045 restrictions. However, the texture is the main factor affecting the sensory evaluation of jerky products. Dehydration tends to decrease water activity during drying, which results in a tough texture. Excessively dry jerky is not preferred by consumers (Jang et al., 2015). Therefore, it should be addressed by food industries to fulfil consumers' expectations. Moreover, the population of older people is growing in the human community. It is difficult for them to eat jerky due to its tough texture (Farouk et al., 2018). Therefore, food industries must provide meat products suitable for seniors by regulating standards that ensure enough protein intake for older people's health. Recently, many researchers have conducted studies focusing on adjusting the texture of jerky by changing marination formulas (Choi et al., 2008), adding salt (Lee et al., 2004), changing drying temperature (Han et al., 2007), changing drying time (Kim et al., 2006), and changing packing techniques (Choi et al., 2007). The use of humectants is a typical method for enhancing jerky's texture (Kim et al., 2021).

Humectants are hygroscopic organic substances that can absorb and hold onto water, enhancing the softness and texture of food (Kim et al., 2021). Moreover, humectants are frequently molecules having numerous hydrophilic groups, the majority of which are hydroxyl groups. However, amine and carboxyl occasionally appear as esterification groups with a propensity to form hydrogen bonds with water molecules (Thushara et al., 2022). In particular, humectants have the major benefit of not affecting pH in aqueous systems due to their non-ionic nature (Msagati, 2012). In addition, humectants have antioxidant activity and the capacity to chelate metals, which can help prevent the oxidation of meat products (Jang et al., 2021). Moreover, humectants can affect food items' preservation since they can keep products moisturized. When chemical reactions and microbiological activity due to moisture cannot be controlled, the shelf life of a product is shortened (Severini et al., 2008). In addition, the United States Food and Drug Administration (US FDA) has designated humectants as "generally recognised as safe (GRAS)" when they are added to foods (Wexler et al., 2005). Therefore, many researchers have tried to improve the quality properties of jerky by adding humectants such as konjac, egg albumin, isolated soy protein, sucrose, glycerol, xylitol, sorbitol, duck skin, and carrageenan (Han et al., 2011; Jang et al., 2021; Kim et al., 2020; Sorapukdee et al., 2016).

There have been more than 3,380 articles published in Google Scholar since 2000 that discuss the use of humectants in meat products. A lot of research-related information has been published on how humectants affect quality characteristics in jerky at both national and international levels. Meanwhile, several studies stated that the effects of humectants were applied to jerky. Chen et al. (2000) claimed that the tenderness of Chinese-style pork jerky increased by adding more glycerol and sorbitol. Han et al. (2011) reported that adding 0.1% and 0.2% konjac observed similar quality characteristics during jerky production. Therefore, there is controversy and there isn't enough information in the findings to get exhaustive results. So, in order to gather data on these issues in the field of meat processing, a meta-analysis study needs to be conducted.

A meta-analysis is a statistical analysis that incorporates the findings of various scientific investigations. Meta-analysis can be conducted when a single scientific question is the subject of several studies, with each of those studies reporting quantitative results that are anticipated to contain some degree of error (Hak et al., 2016). Meta-analysis can provide a pooled estimate that is closest to the unknown common truth from statistics based on this error (Ortiz et al., 2021). Therefore, meta-analysis is currently being utilised more frequently in the sciences as a tool for testing hypotheses. This study aimed to assemble exhaustive information through meta-analysis. In addition, the meta-analysis aimed to evaluate how humectants affected jerky's moisture content, water activity, tenderness, color attributes, microbiological analysis, protein denaturation, and oxidation. Results of this study will provide information on humectants as a way to enhance the quality attributes of jerky.

Materials and Methods

Literature search and study selection

A thorough search of the full-text available research that was accessible from 2010 to 2022 was conducted to identify experiments that were specifically designed to examine the impact of humectants on the quality attributes of jerky. The following databases were searched: Web of Science (https://www.webofscience.com/wos/woscc/basic-search), Google Scholar (https://scholar.google.com/), PubMed (https://pubmed.ncbi.nlm.nih.gov/), and Science Direct (https://www.sciencedirect.com/) by using the keywords. Jerky and humectants were used as keywords, and the order of priority for the results was used. For the purpose of choosing articles to be included in the database for meta-analysis, the following factors were taken into consideration: (a) moisture; (b) water activity; (c) pH; (d) protein; (e) fat; (f) ash; (g) shear force; (h) total plate count (TPC); (i) thiobarbituric acid reactive substances (TBARS); (j) color (CIE L*, CIE a*, and CIE b*); (k) Myofibrillar fragmentation index (MFI); and (l) overall acceptability.

Data extraction

Studies that did not match the inclusion criteria were excluded following the Preferred Reporting Items for Systematic Reviews and Meta-Analyses (PRISMA) guidelines (Moher et al., 2009). Fig. 1 displays a flow diagram of obtained data. The inclusion and exclusion criteria for the studies in the meta-analysis were clearly stated and justified. Among these, only 14 papers satisfied the inclusion criteria (Table 1). They were utilised to synthesise the quantitative results via meta-analysis.

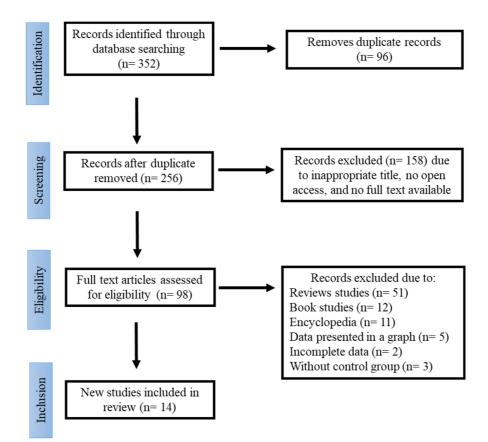


Fig. 1. A PRISMA flow diagram detailing the literature search strategy and study selection for the meta-analysis. PRISMA, preferred reporting items for systematic reviews and meta-analyses.

No.	Authors	Jerky	NC	Humectants	Level (%) of each humectant
1	Kim et al. (2010a)	Pork	5	Glycerol, sorbitol, kiwi, pineapple	5, 5, 2, 2
2	An et al. (2010)	Pork	2	Kimchi powder	2
3	Kim et al. (2010b)	Pork	2	Rice bran fibre	2
4	Han et al. (2011)	Chicken	4	Konjac, isolated soy protein, egg albumin	0.2, 0.2, 0.2
5	Kim et al. (2012a)	Chicken	4	Wheat fibre, chicken feet gelatin	2, 1, 4
6	Kim et al. (2015)	Chicken	2	Chicken feet gelatin	1
7	Jang et al. (2015)	Beef	4	Sorbitol, glycerol, xylitol	2.5, 5, 5
8	Choi et al. (2016)	Chicken	3	Chicken skin, acid-treated chicken skin	5, 5
9	Park and Kim (2016)	Pork	2	Black rice powder	3
10	Lee and Kim (2016)	Chicken	2	Red pepper seed powder	3
11	Sorapukdee et al. (2016)	Spent hen	3	Glycerol, sorbitol	15, 15
12	Chen and Lin (2017)	Pork	4	Sucrose, lactose, maltose	24, 24, 18
13	Kim et al. (2020)	Pork	4	Carrageenan, duck skin gelatin	1, 1.3
14	Aung et al. (2023a)	Goat	3	Pineapple, pineapple and tomato	0.5, 0.5

Table 1. Papers used for meta-analysis on the effects of humectants on quality characteristics of the jerk

NC, number of comparisons including control group.

These papers were used to obtain the mean, SD, and replication number for each treatment. When researchers used the various levels of additives in each humectant in these articles, the appropriate levels of the additive for meta-analysis were gathered based on the highest scores of overall acceptance of sensory analysis that the sensory panelists assessed.

Calculations and statistical analysis

Meta-analysis and meta-regression data were examined using the R statistical software (version 4.2.3). To analyse response variables, the standardised mean difference (SMD), also referred to as effect size (ES), which was derived using the SD of the groups with and without humectants, was utilised. The SMD with a 95% confidence interval was computed using the mean of the experimental and control groups as a reference. In instances where SD was not recorded, it was computed by dividing the reported SEM by the square root of the sample size. SMDs were analyzed using the procedures previously outlined for random-effects models (DerSimonian and Laird, 1986). The SMD was calculated with the following formula:

$$SMD = \frac{\bar{x}_t - \bar{x}_c}{S_p} \tag{1}$$

where \bar{x}_t was the mean for the treatment group, \bar{x}_c was the mean for the control group, and S_p was the pooled SD (Lean et al., 2009).

In addition, the meta-analysis employed a random-effect model operating under the fundamental presumption that effects were distributed randomly, giving rise to heterogeneity in the results of the research (Borenstein et al., 2010). When the data set contains heterogeneity, the SMD offers a more reliable estimate of the ES (Lean et al., 2009).

Heterogeneity

Statistical heterogeneity demonstrates the variations in different jerky, study designs, and quality issues, which can suggest whether the true effects in each trial are the same (Sutton and Higgins, 2008). The chi-square test (Q) and I² were used to assess heterogeneity (Borenstein et al., 2010; Borenstein et al., 2021; Higgins and Thompson, 2002). Q test was utilized with an α (0.1) level due to the relatively low capacity to detect heterogeneity among a few treatment comparisons (Huedo-Medina et al., 2006; Lean et al., 2009). I² indicate the percentage of variation among studies in meta-analysis. Its value ranges from 0% to 100% with values close to 25%, 50%, and 75% suggesting low, moderate, and high levels of study heterogeneity respectively (Borenstein et al., 2009; Borenstein et al., 2010; Higgins et al., 2003). I² values over 50% also imply a considerable amount of heterogeneity (Lean et al., 2014).

Meta-regression

Investigating sources for heterogeneity of ES is done using meta-regression (Gonzalez-Ronquillo et al., 2022). Metaregression is used to evaluate and regulate possible sources of heterogeneity, such as variations in humectants. Therefore, it was applied to determine causes of parameter heterogeneity whenever Q had α level ≤ 0.10 or I² had increased to more than 50%. Through the use of meta-regression, it is possible to determine whether there is a linear relationship between certain variables and the outcome of a comparative therapy as well as its strength (Baker et al., 2009). According to DerSimonian and Laird's methodology, meta-regression was carried out (Borenstein et al., 2010). Factors with an additive level were employed in this study as variables for data with heterogeneity. In addition, when categorical factors in meta-regression had significance at an α level of ≤ 0.05 , SMD was evaluated using subgroup analysis by dividing covariates as follows: additive level <5% and additive level $\geq 5\%$ (Orzuna-Orzuna et al., 2021a; Torres et al., 2020). Subgroup analysis based on humectant levels was considered to investigate the potential variations.

Publication bias

There are three ways to evaluate the presence of publication bias: (1) funnel plot (Higgins and Thompson, 2002); (2) Begg's adjusted rank correlation (Begg and Mazumdar, 1994); and (3) Egger's regression asymmetry test (Egger et al., 1997). Bias was defined as the presence of either asymmetry in the funnel plot or a significant result from at least one of the statistical tests (Begg's test or Egger's test) with a significance level of p<0.05 (Orzuna-Orzuna et al., 2021b). The trim-and-fill approach was used to determine the number of missing observations when substantial (p<0.10) bias was identified. When the variable being tested is not included in at least 10 papers and considerable heterogeneity (Q) is found with p≤0.10, tests to measure publication bias should be avoided since they could provide false-positive results (Ioannidis and Trikalinos, 2007).

Results and Discussion

Impact of humectants on quality attributes of jerky

Meta-analysis findings of humectant-infused jerky's quality attributes are shown in Table 2. When humectants were added, jerky's moisture, CIE b*, MFI, and overall acceptance increased significantly (p<0.05), while protein amount, shear force, and metmyoglobin decreased significantly (p<0.05). However, the effects of adding humectants on water activity, pH, fat, ash, TPC, TBARS, CIE L*, and CIE a* were not statistically significant (p>0.05).

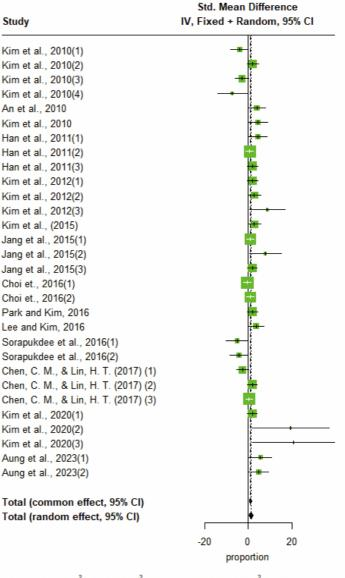
The manufacturing and quality of jerky are greatly influenced by moisture, which also affects drying, texture, flavor, and

Parameters	No. of SMD		95% CI		p-value	Heterogeneity			Publication bias	
	studies		Lower	Upper	-	Q	p-value	I ² (%)	p-value (Begg's test)	Trim and fill
Moisture	29	1.28	0.359	2.195	< 0.05	76.20	< 0.05	61.9	0.11	-
Water activity	20	-0.26	-0.671	0.153	0.21	22.95	0.17	22.9	0.08	7
pН	22	0.12	-0.296	0.542	0.57	38.87	0.15	43.4	0.74	-
Protein	16	-1.61	-2.534	-0.676	< 0.05	34.19	< 0.05	56.1	0.31	-
Fat	13	-0.09	-0.652	0.454	0.72	21.45	< 0.05	44.0	0.12	-
Ash	13	-1.59	-3.259	0.086	0.06	36.43	< 0.05	67.1	< 0.05	-
Shear force	17	-0.84	-1.316	-0.359	< 0.05	15.35	0.49	0.00	< 0.05	5
TPC	6	0.45	-0.971	1.864	0.53	12.42	< 0.05	59.8	0.98	-
TBARS	9	0.30	-0.868	1.472	0.61	20.53	< 0.05	61.0	0.60	-
Metmyoglobin	11	-0.96	-1.672	-0.249	< 0.05	13.13	0.22	23.9	< 0.05	4
CIE L*	16	0.20	-0.516	0.919	0.58	33.68	< 0.05	55.5	0.19	-
CIE a*	16	0.49	-0.037	1.035	0.06	29.70	< 0.05	50.0	0.82	-
CIE b*	16	1.67	0.172	3.179	< 0.05	43.14	< 0.05	65.2	< 0.05	-
MFI	8	3.22	-0.002	6.433	< 0.05	23.31	< 0.05	70.0	< 0.05	-
Overall acceptance	25	1.73	0.714	2.744	< 0.05	201.59	< 0.05	88.1	< 0.05	-

SMD, standardized mean difference; CI, confidence interval of SMD; Q, chi-squared statistic; I^2 , percentage of variation; TPC, total plate count; TBARS, thiobarbituric acid reactive substances; MFI, myofibrillar fragmentation index.

shelf life. Therefore, managing jerky's moisture content is crucial to producing the desired texture, flavor, and shelf life. The effects of adding humectants on the moisture content of jerky were compared among 29 studies with various jerky types (beef, chicken, goat, and pork). According to the meta-analysis, the addition of humectants resulted in a significant increase in the moisture content of jerky (SMD=1.74, p<0.05). A heterogeneity test is needed before making a definite conclusion from these results. The forest plot showed significant (p<0.05) variability among studies. This was also confirmed by I^2 at 61.9% (Fig. 2). According to Jang et al. (2015), humectants' hygroscopic properties such as sugar alcohol and their larger molecular weight can stop fluctuations in the moisture content of meals. In addition, humectants are chemicals that can absorb and hold water, contributing to greater moisture content in final meat products (Kim et al., 2021). The process of hygroscopy, which takes in water from the environment and holds onto it, is likely to explain how humectants work to draw and hold moisture in jerky. This prevents the products from drying out too much and maintains their moisture contents, which can help to extend the shelf life and improve the texture and flavor of jerky.

The availability of water present in food products, known as water activity (a_w), is a key factor regulating the shelf life and quality of food products (such as jerky), including microbial growth, texture, flavor, and weight loss (Mathlouthi, 2001). Meta-analysis was used to assess 20 research studies to find out how humectants affected the water activity of jerky. The heterogeneity analysis revealed a low variability among studies ($I^2=22.9\%$, p>0.05). The water activity was decreased during the production of the jerky using humectants, although such a decrease was not statistically significant (SMD=-0.26, p>0.05). Humectants with a low molecular weight tend to raise the osmotic pressure, which can cause water activity to decrease (Ko, 2006). Humectants presumably can reduce the water activity (a_w) of jerky due to their hygroscopic properties. When



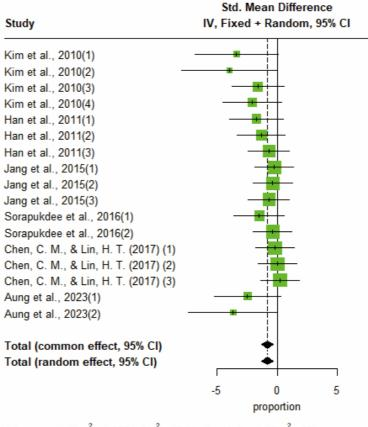
Heterogeneity: Tau² = 3.4662; Chi² = 76.20, df = 29 (P < 0.01); I² = 62%

Fig. 2. Forest plot of the effect of humectants on the moisture content of jerky. Cl, confidence interval.

humectants are added to jerky, they take on the role of a sponge, drawing moisture into the food and holding it there.

The texture of jerky is one of the key distinguishing characteristics and crucial sensory quality of jerky for consumers. The meta-analysis for the effects of humectants on the texture of jerky evaluated the shear force values in 17 papers. Results revealed that humectants considerably reduced the jerky's shear force value (SMD=-0.84, p<0.05). The heterogeneity analysis indicated that there was no variability among studies. This was confirmed by I² (0%; Fig. 3). The dietary fibre included in certain humectants can physically trap protein and water, increasing their ability to hold water and changing the texture of the final product (Kim et al., 2021). Water activity, moisture content, and cooking yield can all influence shear force values (Choe et al., 2007; Choi et al., 2010). A higher moisture value might be related to a high shear force value. The way humectants change the texture of jerky is by maintaining moisture in the meat, which keeps the meat tender and pliable and prevents it from becoming too dry and brittle.

Proteolysis is one of the major factors determining meat tenderness in meat products (Kim et al., 2013). The MFI measures



Heterogeneity: Tau² < 0.0001; Chi² = 15.35, df = 16 (P = 0.50); I² = 0%

Fig. 3. Forest plot of the effect of humectants on the shear force of jerky. Cl, confidence interval.

the degree of protein denaturation in meat processing. Variations in this index might indicate changes in the structural integrity of muscle fibres (Ali et al., 2023b). The results of the meta-analysis showed that the MFI value was significantly increased by adding humectants (SMD=3.22, p<0.05). There was diversity across all of the research according to the examination of heterogeneity on the MFI value ($I^2=70$, p<0.05) but it was lower than in 10 studies to conclude. Higher MFI values indicate a greater degree of fragmentation of the myofibrils and, therefore, a more tender meat product. MFI is highly related to shear force (Culler et al., 1978; Olson and Parrish, 1977). The results of the current meta-analysis confirmed this finding. It is known that humectants such as glycerol can have a hydrating effect on muscle tissue and potentially affect the mechanical properties of the muscle fibres, which can raise the MFI.

CIE L*, CIE a*, and CIE b* of color characteristics were studied in the meta-analysis to determine how humectants impacted them. Results revealed that humectants increased the CIE L* and CIE a* of jerky, although such increases were not statistically significant (SMD=0.2 and 0.49, respectively, p>0.05). Probably, the ability to retain the moisture of humectants can affect the appearance of the jerky. When humectants are added to jerky, they can help preserve the moisture level. The added moisture might give the product a brighter appearance. Humectants may draw in water, preventing the jerky from drying out and enhancing light scattering, resulting in a light final product (Sorapukdee et al., 2016). However, there is a significant increase in CIE b* of jerky by adding humectants (SMD=0.172, p<0.05). The CIE b* of meat or meat products is correlated with pH (Teixeira et al., 2011). The current meta-analysis found that humectants had a subtle effect on the pH of jerky. The heterogeneity analysis indicated high variabilities in CIE L*, CIE a*, and CIE b* of all studies (I²=55.5%, 50%,

and 65.2%, respectively, p < 0.05). The forest plot showed the results of multiple studies, the overall ES, and the variability of the findings for CIE b* (Fig. 4).

The pH of jerky is an important factor that affects its texture, flavor, and safety. Jerky with a high pH is more susceptible to spoilage which affects its texture and flavor (Singh and Anderson, 2004). The meta-analysis found that jerky added with humectants did not show a significant increase in pH (SMD=0.12, p>0.05). The heterogeneity analysis revealed moderate variabilities across studies with the confirmation of I^2 (43.4%, p<0.05). This implies that adding humectants to jerky will not affect the reduction of harmful bacterial growth or the avoidance of spoiling. Some researchers have mentioned that the reduction of pH in jerky could be due to a low pH value of adding humectants (Kim et al., 2012b) or containing organic acids in humectants (Kim et al., 2010b).

The TPC measures the number of live bacteria in a food sample. TPC is frequently used to assess the quality and safety of food. It serves as an indicator of the total bacterial load in food (Ali et al., 2023a). According to the results of the current meta-analysis, the TPC of the jerky was marginally increased by humectants (SMD=0.45, p>0.05). Such an increase was not statistically significant. The heterogeneity analysis showed high variability in all studies ($I^2=59.8\%$, p<0.05), however, the number of studies was lower than in 10 to make a definite conclusion. In general, products with higher moisture content are more susceptible to bacterial growth, which can increase the TPC of the product (Rolfe and Daryaei, 2020). In addition, the higher the water activity of a food product, the more favourable conditions for bacterial growth (Troller, 2012). The current research indicated that humectants could increase moisture content while only marginally reducing the product's water activity, which resulted in a minimal increase in TPC.

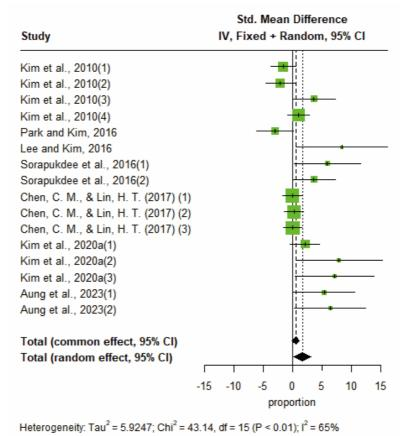
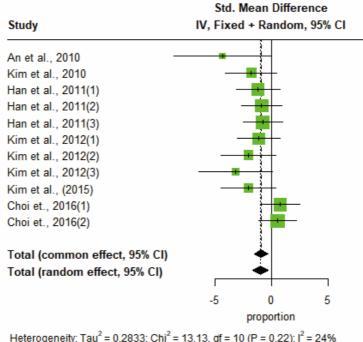


Fig. 4. Forest plot of the effect of humectants on the CIE b* of jerky. CI, confidence interval.

TBARS assay is a test used to measure the level of lipid oxidation in food products (Aung et al., 2023b). The test examines the number of aldehydes which is an indicator of deterioration and a factor affecting jerky's flavor and quality. Aldehydes are created when unsaturated fatty acids are oxidized. A low TBARS value suggests that the jerky has undergone little oxidation. Therefore, the jerky is more likely to have a longer shelf life and is of higher quality. According to the current data, adding humectants to jerky had no significant impact on TBARS (SMD=0.3, p>0.05) but it was lower than in 10 studies to conclude. The heterogeneity analysis for TBARS indicated a high variability across studies with verified high I² at 61% (p<0.05). In general, humectants can aid in maintaining the jerky's moisture content, which can slow down the oxidation of lipids and lessen the production of aldehydes because water molecules can interfere with the reaction and reduce the available oxygen. This can lead to a lower malondialdehyde value, which would imply a longer shelf life.

Metmyoglobin causes a brownish-grey color of meat and meat products. It is not attractive to consumers (An et al., 2010). The iron-containing substances in myoglobin can combine with oxygen to generate metmyoglobin when exposed to air, which gives the meat its characteristic brown or grey color (Mancini, 2013). The flavor and texture of the jerky could be harmed by this change in color, which could indicate rotting. According to the meta-analysis, humectants significantly decreased the metmyoglobin content of jerky (SMD=-0.96, p<0.05). The forest plot revealing the overall ES and variability of metmyoglobin in all studies is shown in Fig. 5. The heterogeneity analysis showed low variability (I²=23.9%, p>0.05). Thus, humectants work well to denature metmyoglobin and enhance the visual presentation and sensory qualities of jerky. In addition, the percentage of metmyoglobin has a positive correlation with the TBARS value in meat products (Bekhit et al., 2003). Metmyoglobin is produced when myoglobin is oxidized. TBARS is a test that assesses the degree of lipid oxidation. Therefore, it is probable that they could be an indicator of a decline in the quality of the product. The flavor and quality of the jerky will increase when the amount of metmyoglobin formation is decreased, signalling that the food is safe.

Jerky's protein level varies depending on the kind of meat used and how it is processed, but in general, it is regarded as a

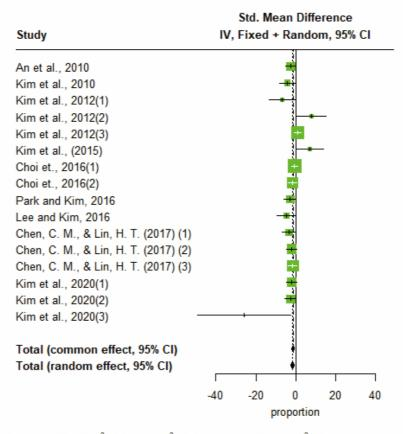


Helefogenelly. Tau = 0.2655, Ghi = 15.15, ui = 10 (F = 0.22), 1 = 24%

Fig. 5. Forest plot of the effect of humectants on the metmyoglobin content of jerky. CI, confidence interval.

decent source of protein. In this meta-analysis, protein content was significantly decreased in jerky when humectants were added (SMD=-1.61, p<0.05). Fig. 6 shows a forest plot of overall ES and variability. The heterogeneity analysis showed high variability, which was confirmed by I² (56.1%, p<0.05). Humectants will likely help a product retain more moisture, which could then interact with protein molecules. It may result in the unfolding or denaturation of the proteins, which could lower jerky's protein level. In addition, this is possible due to the higher moisture retention compared to the control jerky, which leads to a concentration effect on the remaining components, including protein. During the jerky-making process, proteins might also be subjected to high temperatures or dehydration, which can also result in a decrease in protein concentration. Protein is a crucial component of jerky, as it provides the product with its structure and texture (Kumar et al., 2019). The overall protein composition of the jerky might be affected by the humectant selection.

Juice, flavor, and texture all benefit from the presence of fat in meat products (Moloney, 2006). However, jerky spoils more quickly as a result of the fat. If additives have dietary fibre, they can promote fat retention in meat products (Thebaudin et al., 1997). However, humectants have no significant impact on the fat content of jerky (SMD=-0.09, p>0.05) in the current analysis. Heterogeneity analysis showed moderate variability between individual studies with an I² value of 44% (p<0.05). Generally, humectants can retain moisture which can cause the jerky to become moist resulting increase in the texture without directly affecting the fat content of the meat. Jerky's fat level is mostly influenced by the fat content of the meat used and any additional fat added during the processing. Increasing fat content can cause more susceptibility to rancidity. Therefore, it is essential to use the proper kind and amount of humectant while making jerky to ensure that the final product has the desired



Heterogeneity: Tau² = 1.0896; Chi² = 34.19, df = 15 (P < 0.01); I² = 56%

Fig. 6. Forest plot of the effect of humectants on the protein content of jerky. CI, confidence interval.

fat level and shelf life.


Ash content in meat products refers to the amount of inorganic mineral matter that remains after the products are burned or incinerated (Perez and Andujar, 1981). Therefore, the ash content can provide information about the presence of inorganic minerals and contaminants (heavy metals, salts, or other inorganic substances) as well as the completeness of the drying process. According to the current study, the jerky's ash concentration was reduced when humectants were added, although the decrease was not statistically significant (SMD=-1.59, p>0.05). The heterogeneity analysis showed a high variability in all studies (I²=67.1%, p<0.05). However, it has been shown that adding dietary fibre to meat products can cause the ash content to rise dramatically (Choi et al., 2010; Lee et al., 2008; Serrano et al., 2007). In the case of jerky, the addition of a humectant can increase the overall moisture content of the product. As a result, there might be less ash present since the humectant will bind to the food's minerals, allowing them to dissolve into the moisture and lowering the quantity of ash that remains after burning.

In recent years, there has been an increased demand for healthier food options. Many consumers are looking for jerky products that are high in protein, low in sugar and fat, and made from high-quality, natural ingredients. Overall acceptability of jerky varies among consumers as it is subjective. Flavor, texture, and color are the most crucial sensory characteristics of jerky products (Albright et al., 2003). According to the present meta-analysis, adding humectants could significantly increase the overall acceptability (SMD=1.73, p<0.05). Fig. 7 shows the overall ES and variability. The heterogeneity analysis indicated a high variability which was verified by I^2 at 88.1% (p<0.05). The sensory qualities, purchasing behavior, and market share of meat products like jerky are most strongly influenced by texture (Choi et al., 2008; Guerrero et al., 1999). According to this study, humectants can provide jerky tenderness which might relate to the high overall acceptability. It is possible that humectants can positively impact the texture and chewiness of jerky by controlling the moisture that is pleasant to eat. In addition, humectants can impact the flavor of jerky by interfering with the natural taste and aroma of the meat. Therefore, humectants could make jerky a desirable snack for consumers.

Meta-regression

If high heterogeneity of ES is present across studies, it is important to investigate the source because it may impact the pooled effect estimate (Baker et al., 2009). Meta-regression can be used to determine the potential source of high heterogeneity across studies (Swannell et al., 2014). Moisture, protein, fat, ash, TPC, TBARS, CIE L*, CIE a*, CIE b*, MFI, and overall acceptability all showed significantly high heterogeneity (Q; p<0.10; Table 2). However, only the following variables were examined in this analysis: moisture, protein, fat, ash, CIE L*, CIE a*, CIE b*, and overall acceptance. This is because it is not recommended to use meta-regression when there are fewer than 10 studies that have reported the relevant response variable (Littell et al., 2008). The relationship between two variables is measured by the correlation coefficient, which also indicates its intensity and direction (Gogtay and Thatte, 2017). If both the correlation and coefficient values are positive, the relationship is regarded as linear. Alternatively, if there is a non-linear relationship between the variables, such as a curvilinear relationship, the correlation value might be positive even when the coefficient value is negative.

Table 3 shows the meta-regression results of the effect of the humectant level on the quality characteristics of jerky. The humectant levels were significantly correlated with moisture content (r=0.1, p<0.05). This means that a high heterogeneity across studies can affect the result of moisture content. Therefore, subgroup analysis must be considered to identify the specific factors contributing to the heterogeneity. Nonetheless, the relationship was curvilinear because the coefficient value was negative (-0.28). This curvilinear relationship reveals that adding humectants in small amounts can enhance moisture



Heterogeneity: Tau² = 6.2280; Chi² = 201.59, df = 24 (P < 0.01); I² = 88%

Fig. 7. Forest plot of the effect of humectants on the overall acceptance of jerky. CI, confidence interval.

Table 3. Meta-regression of the effects of humectant levels on quality characteristics of jerky

Parameters	No. of studies	r ²	Coefficient (95% CI)	Intercept	p-value
Moisture	29	0.10	-0.28	3.22	< 0.05
Protein	16	-0.09	-0.08	-1.44	0.45
Fat	13	0.02	0.14	-0.16	0.73
Ash	13	0.05	-1.35	0.51	0.06
CIE L*	16	-0.12	-0.01	0.76	0.86
CIE a*	16	-0.13	0.09	-0.11	0.27
CIE b*	16	-0.10	-0.15	3.89	0.17
Overall acceptance	25	-0.04	0.05	1.22	0.25

r², correlation value; CI, confidence interval.

content whereas adding them in large amounts will result in moisture loss in jerky. It is important to regulate moisture levels during the manufacturing process since a high moisture content in jerky can cause spoiling and the development of dangerous

germs (Konieczny et al., 2007). Because of this, it is critical to achieve the correct balance between these two elements to generate a high-quality product.

For the relationship between humectant levels and proteins, the estimated r was negative (-0.08) and the coefficient value was -0.08 without showing a significant relationship (p>0.05). This means that a high heterogeneity across studies does not affect the protein content. In addition, there was a positive correlation between humectant levels and fat content in jerk (r=0.02). The coefficient also had a positive value, although it was not significant (p>0.05). In addition, there was no statistically significant association between levels of humectants and ash (p>0.05). There was a curvilinear relationship between the two (r=0.05, coefficient=-1.35). Therefore, the high heterogeneity was not related to the variables (fat and ash content) being investigated.

In the case of color features, CIE L* and CIE b* were negatively correlated to humectant levels (r=-0.12 and -0.1, respectively), although there was no significant relationship between the two variables (p>0.05). In the case of CIE a*, there was a curvilinear correlation (r=-0.13, coefficient=0.09), although such correlation was not statistically significant (p>0.05). This means that high heterogeneity of ES does not significantly impact the variables being investigated. Nonetheless, it is crucial to take into account how humectants affect the color of jerky when selecting a recipe or product. It is necessary to choose an appropriate level of humectants that can contribute to the desired color.

Also, a curvilinear relationship (r=-0.04, coefficient=0.05) between the humectant levels and overall acceptability was noted. However, such a relationship was not statistically significant (p>0.05). This meant that the high heterogeneity of ES did not affect the overall acceptance being evaluated. However, the overall acceptability depends on the texture and flavor of the product (Albright et al., 2003). The jerky may become too moist, soft, or sticky if too much humectant is incorporated, which may lower its overall acceptance. Moreover, too much humectant might make the jerky taste artificial or too sweet. Hence, it is critical to achieve an ideal humectant balance to guarantee that the jerky has the desired flavor, texture, and overall quality.

Subgroup-analysis

The moisture content of jerky in meta-regression had a significance at an α level of ≤ 0.05 . Therefore, SMD of moisture content was evaluated using subgroup analysis by dividing the covariates as follows: additives level (<5% and $\geq 5\%$) and jerky types (beef, chicken, goat, and pork). As shown in Table 4, moisture was considerably increased when humectant levels were less than 5% (SMD=3.13, p<0.05). However, humectant levels higher than 5% had no effect (SMD=-0.26, p>0.05). This might be because when there is an excessive amount of humectants in a product and the relative humidity is low, the humectants may work overtime to attract moisture. Therefore, humectants can have the opposite effect and pull moisture away from the product, causing it to dry out and decrease the overall moisture content.

			. ,			
Subgroup	No. of studies	SMD	SE	95% CI		p-value
				Lower	Upper	
Moisture						
<5%	18	3.13	0.79	1.579	4.674	< 0.001
≥5%	11	-0.26	0.92	-2.070	1.540	0.774

Table 4. Subgroup analysis of the effect of humectants level on quality characteristics of jerky

SMD, standardized mean difference; CI, confidence interval of SMD.

Analysis of publication bias

In the findings of meta-analysis, there was no publication bias in moisture, pH, protein, fat, or CIE L* of jerky because the funnel plot showed symmetry and Begg's test showed a p-value greater than 0.1 (p>0.1). Additionally, the overall acceptability, CIE b*, and ash all demonstrated significant heterogeneity (Q) at an $\alpha \leq 0.10$. In contrast, there were fewer than 10 studies that reported TPC, TBARS, and MFI. As a result, tests to evaluate publication bias were omitted for ash, CIE b*, overall acceptability, TPC, TBARS, and MFI since they might produce falsely positive results in these circumstances (Ioannidis and Trikalinos, 2007). For the water activity, shear force, and metmyoglobin, publication bias was found (p<0.1). Each of these three cases had seven, five, and four missing observations respectively, according to the trim-and-fill procedure.

Conclusion

According to the findings of the current meta-analysis, humectant addition had no appreciable impact on water activity, pH, fat, ash, TPC, TBARS, CIE L*, or CIE a* (p>0.05). However, the moisture, CIE b*, and overall acceptability were all considerably increased by humectants (p<0.05). Humectant addition also resulted in significant reductions of metmyoglobin, shear force, and protein (p<0.05). Additionally, humectants had an impact on MFI. Nevertheless, it was impossible to draw conclusions about its effectiveness because there were fewer than ten studies that could lead to false-positive claims. According to subgroup analysis, humectant concentrations higher than 5% did not result in a significant increase in moisture content (p<0.05). However, concentrations less than 5% caused a significant increase in moisture content (p<0.05). In conclusion, the use of humectants can have both positive and negative effects on the quality characteristics of jerky. To manufacture high-quality jerky, it is crucial to regulate the type and quantity of humectants employed, as well as the way they interact with other elements including storage conditions and preservation methods. However, it is crucial to apply them appropriately and pick the right kind of humectant to obtain the intended result. Future studies on humectant use in jerky should concentrate on identifying new and more efficient humectants, maximizing the use of already-existing humectants, and examining how humectants affect the flavor and nutritional profile of jerky. It is also important to research how humectants affect the health as a functional quality of jerky.

Conflicts of Interest

The authors declare no potential conflicts of interest.

Acknowledgements

This study was supported by the "Cooperative Research Program for Agriculture Science and Technology Development (Project No. RS-2023-00231583)" Rural Development Administration, Republic of Korea, and we appreciate it.

Author Contributions

Conceptualization: Aung SH, Nam KC. Formal analysis: Aung SH. Methodology: Aung SH. Software: Aung SH. Validation: Nam KC. Investigation: Aung SH. Writing - original draft: Aung SH. Writing - review & editing: Aung SH, Nam KC.

Ethics Approval

This article does not require IRB/IACUC approval because there are no human and animal participants.

References

- Albright SN, Kendall PA, Avens JS, Sofos JN. 2003. Pretreatment effect on inactivation of *Escherichia coli* O157:H7 inoculated beef jerky. LWT-Food Sci Technol 36:381-389.
- Ali A, Ahmad N, Liaqat A, Farooq MA, Ahsan S, Chughtai MFJ, Rahaman A, Saeed K, junaid-ur-Rahman S, Siddeeg A. 2023a. Safety and quality assessment of street-vended barbecue chicken samples from faisalabad, pakistan. Food Sci Nutr 11:930-939.
- Ali M, Aung SH, Abeyrathne EDNS, Park JY, Jung JH, Jang A, Jeong JY, Nam KC. 2023b. Quality enhancement of frozen chicken meat marinated with phosphate alternatives. Food Sci Anim Resour 43:245-268.
- Allen K, Cornforth D, Whittier D, Vasavada M, Nummer B. 2007. Evaluation of high humidity and wet marinade methods for pasteurization of jerky. J Food Sci 72:C351-C355.
- An KI, Choi JH, Choi YS, Han DJ, Kim HY, Lee MA, Kim SY, Kim TH, Kim CJ. 2010. Effects of kimchi powder on quality characteristics of semi-dried pork jerky. Korean J Food Sci Anim Resour 30:198-205.
- Aung S, Hossain M, Park J, Choi Y, Nam K. 2023a. Development of semi-dried goat meat jerky using tenderizers considering the preferences of the elderly. J Anim Sci Technol.
- Aung SH, Abeyrathne EDNS, Ali M, Ahn DU, Choi YS, Nam KC. 2023b. Comparison of functional properties of blood plasma collected from black goat and hanwoo cattle. Food Sci Anim Resour 43:46-60.
- Baker WL, Michael White C, Cappelleri JC, Kluger J, Coleman CI, From the Health Outcomes, Policy, and Economics (HOPE) Collaborative Group. 2009. Understanding heterogeneity in meta-analysis: The role of meta-regression. Int J Clin Pract 63:1426-1434.
- Begg CB, Mazumdar M. 1994. Operating characteristics of a rank correlation test for publication bias. Biometrics 50:1088-1101.
- Bekhit AED, Geesink GH, Ilian MA, Morton JD, Bickerstaffe R. 2003. The effects of natural antioxidants on oxidative processes and metmyoglobin reducing activity in beef patties. Food Chem 81:175-187.
- Borenstein M, Hedges LV, Higgins JPT, Rothstein HR. 2009. Introduction to meta-analysis. 1st ed. John Wiley & Sons, Chichester, UK.
- Borenstein M, Hedges LV, Higgins JPT, Rothstein HR. 2010. A basic introduction to fixed-effect and random-effects models for meta-analysis. Res Synth Methods 1:97-111.
- Borenstein M, Hedges LV, Higgins JPT, Rothstein HR. 2021. Introduction to meta-analysis. 2nd ed. John Wiley & Sons, Chichester, UK.
- Chen CM, Lin HT. 2017. Supplementary effects of higher levels of various disaccharides on processing yield, quality properties and sensory attributes of Chinese style pork jerky. Asian-Australas J Anim Sci 30:1773-1783.
- Chen WS, Liu DC, Chen MT, Ockerman HW. 2000. Improving texture and storage stability of Chinese-style pork jerky by the addition of humectants. Asian-Australas J Anim Sci 13:1455-1460.
- Choe JH, Jeong JY, Choe YS, Han DJ, Kim HY, Lee MA, Lee US, Baek HD, Kim CJ. 2007. The effects of marination condition on quality characteristics of cured pork meat and sensory properties of pork jerky. MEAT J 34:48-59.

- Choi JH, Jeong JY, Han DJ, Choi YS, Kim HY, Lee MA, Lee ES, Paik HD, Kim CJ. 2008. Effects of pork/beef levels and various casings on quality properties of semi-dried jerky. Meat Sci 80:278-286.
- Choi YS, Choi JH, Han DJ, Kim HY, Lee MA, Jeong JY, Chung HJ, Kim CJ. 2010. Effects of replacing pork back fat with vegetable oils and rice bran fiber on the quality of reduced-fat frankfurters. Meat Sci 84:557-563.
- Choi YS, Han DJ, Choi JH, Hwang KE, Song DH, Kim HW, Kim YB, Kim CJ. 2016. Effect of chicken skin on the quality characteristics of semi-dried restructured jerky. Poult Sci 95:1198-1204.
- Choi YS, Jeong JY, Choi JH, Han DJ, Kim HY, Lee MA, Paik HD, Kim CJ. 2007. Effect of packaging methods on the quality properties of stick type restructured jerky. Korean J Food Sci Anim Resour 27:290-298.
- Culler RD, Parrish FC Jr, Smith GC, Cross HR. 1978. Relationship of myofibril fragmentation index to certain chemical, physical and sensory characteristics of bovine longissimus muscle. J Food Sci 43:1177-1180.
- DerSimonian R, Laird N. 1986. Meta-analysis in clinical trials. Control Clin Trials 7:177-188.
- Egger M, Smith GD, Schneider M, Minder C. 1997. Bias in meta-analysis detected by a simple, graphical test. BMJ 315:629-634.
- Farouk MM, Yoo MJY, Hamid NSA, Staincliffe M, Davies B, Knowles SO. 2018. Novel meat-enriched foods for older consumers. Food Res Int 104:134-142.
- Gogtay NJ, Thatte UM. 2017. Principles of correlation analysis. J Assoc Physicians India 65:78-81.
- Gonzalez-Ronquillo M, Villegas-Estrada D, Robles-Jimenez LE, Garcia Herrera RA, Villegas-Vázquez VL, Vargas-Bello-Pérez E. 2022. Effect of the inclusion of *Bacillus* spp. in growing–finishing pigs' diets: A meta-analysis. Animals 12:2269.
- Guerrero L, Gou P, Arnau J. 1999. The influence of meat pH on mechanical and sensory textural properties of dry-cured ham. Meat Sci 52:267-273.
- Hak T, van Rhee H, Suurmond R. 2016. How to interpret results of meta-analysis. Available from: https://ssrn.com/abstract=3241367. Accessed at Aug 18, 2023.
- Han DJ, Choi JH, Choi YS, Kim HY, Kim SY, Kim HW, Chung HK, Kim CJ. 2011. Effects of konjac, isolated soy protein, and egg albumin on quality properties of semi-dried chicken jerky. Korean J Food Sci Anim Resour 31:183-190.
- Han DJ, Jeong JY, Choi JH, Choi YS, Kim HY, Lee MA, Lee ES, Paik HD, Kim CJ. 2007. Effects of drying conditions on quality properties of pork jerky. Korean J Food Sci Anim Resour 27:29-34.
- Higgins JPT, Thompson SG. 2002. Quantifying heterogeneity in a meta-analysis. Stat Med 21:1539-1558.
- Higgins JPT, Thompson SG, Deeks JJ, Altman DG. 2003. Measuring inconsistency in meta-analyses. BMJ 327:557-560.
- Huedo-Medina TB, Sánchez-Meca J, Marín-Martínez F, Botella J. 2006. Assessing heterogeneity in meta-analysis: *Q* statistic or *I*² index? Psychol Methods 11:193-206.
- Ioannidis JPA, Trikalinos TA. 2007. The appropriateness of asymmetry tests for publication bias in meta-analyses: A large survey. CMAJ 176:1091-1096.
- Jang MS, Oh JY, Kim PH, Park SY, Kim YY, Kang SI, Kim JS. 2021. Preparation and quality characteristics of different mackerel *Scomber japonicas*-based processed products as senior-friendly seafoods. Korean J Fish Aquat Sci 54:703-713.
- Jang SJ, Kim HW, Hwang KE, Song DH, Kim YJ, Ham YK, Lim YB, Jeong TJ, Kim SY, Kim CJ. 2015. Effects of replacing sucrose with various sugar alcohols on quality properties of semi-dried jerky. Korean J Food Sci Anim Resour 35:622-629.
- Kim GD, Jung EY, Seo HW, Joo ST, Yang HS. 2010a. Textural and sensory properties of pork jerky adjusted with tenderizers or humectant. Korean J Food Sci Anim Resour 30:930-937.

- Kim HW, Choi YS, Choi JH, Kim HY, Lee MA, Hwang KE, Song DH, Lim YB, Kim CJ. 2013. Tenderization effect of soy sauce on beef *M. biceps femoris*. Food Chem 139:597-603.
- Kim HY, Kim KJ, Lee JW, Kim GW, Kim CJ. 2012a. Effects of chicken feet gelatin and wheat fiber levels on quality properties of semi-dried chicken jerky. Korean J Food Sci Anim Resour 32:732-739.
- Kim HY, Lee JW, Kim JH, Kim GW. 2015. Effects of chicken feet gelatin on physicochemical and sensory properties of restructured chicken jerky. Korean J Poult Sci 42:327-333.
- Kim IS, Jin SK, Jo C, Lee M, Yang MR, Kim JH, Kang SN. 2012b. Effects of addition of tomato powder on colour, antioxidant, and antimicrobial traits of pork jerky during storage. Korean J Food Sci Anim Resour 32:718-724.
- Kim IS, Jin SK, Park KH, Kim DH, Hah KH, Park ST, Kwuak KR, Park JK, Kang YS. 2006. Changes in quality characteristics of venison jerky manufactured under different dry time during storage. Korean J Food Sci Anim Resour 26:166-174.
- Kim SM, Kim TK, Cha JY, Kang MC, Lee JH, Yong HI, Choi YS. 2021. Novel processing technologies for improving quality and storage stability of jerky: A review. LWT-Food Sci Technol 151:112179.
- Kim SM, Kim TK, Ku SK, Kim MJ, Jung S, Yong HI, Choi YS. 2020. Quality characteristics of semi-dried restructured jerky: Combined effects of duck skin gelatin and carrageenan. J Anim Sci Technol 62:553-564.
- Kim TH, Choi YS, Choi JH, Han DJ, Kim HY, Lee MA, Shim SY, Paik HD, Kim CJ. 2010b. Physicochemical properties and sensory characteristics of semi-dried pork jerky with rice bran fiber. Korean J Food Sci Anim Resour 30:966-974.
- Ko JS. 2006. Food processing. YuHan MunHwaSa, Seoul, Korea. pp 104-108.
- Konieczny P, Stangierski J, Kijowski J. 2007. Physical and chemical characteristics and acceptability of home style beef jerky. Meat Sci 76:253-257.
- Kumar P, Verma AK, Kumar D, Umaraw P, Mehta N, Malav OP. 2019. Meat snacks: A novel technological perspective. In Innovations in traditional foods. Galanakis CM (ed). Elsevier, Amsterdam, Netherlands.
- Lean IJ, Rabiee AR, Duffield TF, Dohoo IR. 2009. *Invited review*: Use of meta-analysis in animal health and reproduction: Methods and applications. J Dairy Sci 92:3545-3565.
- Lean IJ, Thompson JM, Dunshea FR. 2014. A meta-analysis of zilpaterol and ractopamine effects on feedlot performance, carcass traits and shear strength of meat in cattle. PLOS ONE 9:e115904.
- Lee JA, Kim HY. 2016. Development of restructured chicken thigh jerky added with red pepper seed powder. J Korean Soc Food Sci Nutr 45:1333-1337.
- Lee MA, Han DJ, Jeong JY, Choi JH, Choi YS, Kim HY, Paik HD, Kim CJ. 2008. Effect of *kimchi* powder level and drying methods on quality characteristics of breakfast sausage. Meat Sci 80:708-714.
- Lee SW, Lee BS, Cha WS, Park JH, Oh SL, Cho YJ, Kim JK, Hong JH, Lee WY. 2004. Diffusion of salt and drying characteristics of beef jerky. Korean J Food Preserv 11:508-515.
- Littell JH, Corcoran J, Pillai V. 2008. Systematic reviews and meta-analysis. Oxford University Press, Oxford, UK.
- Mancini R. 2013. Meat color. In The science of meat quality. Kerth CR (ed). John Wiley & Sons, Hoboken, NJ, USA. pp 177-198.
- Mathlouthi M. 2001. Water content, water activity, water structure and the stability of foodstuffs. Food Control 12:409-417.
- Moher D, Liberati A, Tetzlaff J, Altman DG. 2009. Preferred reporting items for systematic reviews and meta-analyses: The prisma statement. Ann Intern Med 151:264-269.
- Moloney AP. 2006. Reducing fats in raw meat. In Improving the fat content of foods. Williams C, Buttriss J (ed). Woodhead,

Sawston, UK. pp 313-335.

- Msagati TAM. 2012. Chemistry of food additives and preservatives. John Wiley & Sons, Hoboken, NJ, USA.
- Olson DG, Parrish FC Jr. 1977. Relationship of myofibril fragmentation index to measures of beefsteak tenderness. J Food Sci 42:506-509.
- Ortiz AFH, Camacho EC, Rojas JC, Camacho TC, Guevara SZ, Cuenca NTR, Perdomo AV, Herazo VDC, Malo RG. 2021. A practical guide to perform a systematic literature review and meta-analysis. Princ Pract Clin Res 7:47-57.
- Orzuna-Orzuna JF, Dorantes-Iturbide G, Lara-Bueno A, Mendoza-Martínez GD, Miranda-Romero LA, Hernández-García PA. 2021a. Effects of dietary tannins' supplementation on growth performance, rumen fermentation, and enteric methane emissions in beef cattle: A meta-analysis. Sustainability 13:7410.
- Orzuna-Orzuna JF, Dorantes-Iturbide G, Lara-Bueno A, Mendoza-Martínez GD, Miranda-Romero LA, Lee-Rangel HA. 2021b. Growth performance, meat quality and antioxidant status of sheep supplemented with tannins: A meta-analysis. Animals 11:3184.
- Park SY, Kim HY. 2016. Effects of black rice powder concentration on quality properties of pork restructured jerky. Korean J Food Sci Technol 48:474-478.
- Perez D, Andujar G. 1981. Determination of ash content in meat products. Meat Sci 5:165-170.
- Rolfe C, Daryaei H. 2020. Intrinsic and extrinsic factors affecting microbial growth in food systems. In Food safety engineering. Demirci A, Feng H, Krishnamurthy K (ed). Springer, Cham, Switzerland. pp 3-24.
- Serrano A, Librelotto J, Cofrades S, Sánchez-Muniz FJ, Jiménez-Colmenero F. 2007. Composition and physicochemical characteristics of restructured beef steaks containing walnuts as affected by cooking method. Meat Sci 77:304-313.
- Severini C, Corbo MR, Derossi A, Bevilacqua A, Giuliani R. 2008. Use of humectants for the stabilization of pesto sauce. Int J Food Sci Technol 43:1041-1046.
- Singh RP, Anderson BA. 2004. The major types of food spoilage: An overview. In Understanding and measuring the shelf-life of food. Steele R (ed). Woodhead, Sawston, UK. pp 3-23.
- Sorapukdee S, Uesakulrungrueng C, Pilasombut K. 2016. Effects of humectant and roasting on physicochemical and sensory properties of jerky made from spent hen meat. Korean J Food Sci Anim Resour 36:326-334.
- Sutton AJ, Higgins JPT. 2008. Recent developments in meta-analysis. Stat Med 27:625-650.
- Swannell SV, Martin GE, Page A, Hasking P, St John NJ. 2014. Prevalence of nonsuicidal self-injury in nonclinical samples: Systematic review, meta-analysis and meta-regression. Suicide Life Threat Behav 44:273-303.
- Teixeira A, Jimenez-Badillo MR, Rodrigues S. 2011. Effect of sex and carcass weight on carcass traits and meat quality in goat kids of cabrito transmontano. Span J Agric Res 9:753-760.
- Thebaudin JY, Lefebvre AC, Harrington M, Bourgeois CM. 1997. Dietary fibres: Nutritional and technological interest. Trends Food Sci Technol 8:41-48.
- Thushara PV, Ajith Babu TK, Anas M. 2022. A review on formulation and characterization of cream. World J Pharm Res 11:239-257.
- Torres RNS, Moura DC, Ghedini CP, Ezequiel JMB, Almeida MTC. 2020. Meta-analysis of the effects of essential oils on ruminal fermentation and performance of sheep. Small Rumin Res 189:106148.
- Troller J. 2012. Water activity and food. Elsevier, Amsterdam, Netherlands.
- Wexler P, Anderson BD, Gad SC, Hakkinen PB, Kamrin M, De Peyster A, Locey B, Pope C, Mehendale HM, Shugart LR. 2005. Encyclopedia of toxicology. Academic Press, Cambridge, MA, USA.