Biomedical Science Letters 2024, 30(1): 1~9 https://doi.org/10.15616/BSL.2024.30.1.1 eISSN : 2288-7415

Nature Experience-based Virtual Reality Improves Depressive Symptoms in a Young Population: A Pilot Study

Da-Been Lee^{1,*}, Seung-Lim Yoo^{2,3,*}, Sang Shin Pyo^{4,**}, Jinkwan Kim^{2,3,**}, Bo-Gyu Kim^{5,*}, Suhng-Wook Kim^{1,†,**}, Byung-Jung Ko^{5,†,**} and Dae Wui Yoon^{2,3,†,**}

¹Department of Health and Safety Convergence Science, Graduate School, Korea University, Seoul 02841, Korea
²Sleep Medicine Institute, Jungwon University, Goesan, Chungcheongbuk-do 28204, Korea
³Department of Biomedical Laboratory Science, Jungwon University, Goesan, Chungcheongbuk-do 28204, Korea
⁴Department of Biomedical Laboratory Science, Shinhan University, Gyeonggi-do 11644, Korea
⁵Department of Theater and Film, Jungwon University, Goesan, Chungcheongbuk-do 28204, Korea

Although there have been several attempts to use virtual reality (VR) in the treatment of depression, the results have been inconsistent and existing studies have mostly relied on subjective measures to assess the effectiveness of VR in improving depression. The aim of this study was to investigate the effect of nature experience-based VR intervention on depressive symptoms in a young population using both subjective and objective measurements. The study population included 15 participants who had more than 14 identifiers of the Korean Beck Depression Inventory (K-BDI)-II. Participants received three weeks (four times per week) of VR intervention. The effectiveness of VR was assessed through changes in K-BDI-II scores and depression-related blood biomarkers. Nature experience-based VR intervention led to an approximately 50% reduction of K-BDI-II score (before 25.7 ± 7.7 vs. after 12.5 ± 8.3 (P<0.001)). Of these, loss of pleasure and fatigue showed the largest amount of improvement. However, levels of cortisol, brain-derived neurotrophic factor, and interleukin-6 did not differ from those at baseline. The findings of our pilot study suggest that nature experience-based VR can be a useful adjunctive treatment method for improving depressive symptoms in individuals who have difficulty accessing the real outside natural environment.

Key Words: Virtual reality, Depression, Biomarkers, Treatment

INTRODUCTION

Depression is a very common psychiatric disorder that negatively impacts daily life. It is characterized by prolonged periods of sadness or loss of pleasure or interest in activities (Willner et al., 2013). Depression can be long-lasting or recurrent, and it can have a significant impact on a person's ability to function at work or school or to cope with everyday life. This mental disorder is one of the greatest public health problems, affecting approximately 320 million people worldwide (World Health Organization, 2022). The pre-

Received: February 5, 2024 / Revised: February 19, 2024 / Accepted: March 5, 2024

^{*}Researcher, **Professor.

[†]Corresponding author: Suhng-Wook Kim. Department of Health and Safety Convergence Science, Graduate School, Korea University, Seoul 02841, Korea. Tel: +82-2-3290-5686, Fax: +82-2-921-7260, e-mail: swkimkorea@korea.ac.kr

[†]Corresponding author: Byung-Jung Ko. Department of Theater and Film, Jungwon University, Goesan, Chungcheongbuk-do 28204, Korea.

Tel: +82-43-830-8659, Fax: +82-43-830-8329, e-mail: filmart@jwu.ac.kr

[†]Corresponding author: Dae Wui Yoon. Department of Biomedical Laboratory Science, Jungwon University, Goesan, Chungcheongbuk-do 28204, Korea. Tel: +82-43-830-8863, Fax: +82-43-830-8864, e-mail: ydw@jwu.ac.kr

[©]The Korean Society for Biomedical Laboratory Sciences. All rights reserved.

[©] This is an Open Access article distributed under the terms of the Creative Commons Attribution Non-Commercial License (http://creativecommons.org/licenses/by-nc/3.0/) which permits unrestricted non-commercial use, distribution, and reproduction in any medium, provided the original work is properly cited.

valence of depression in a population varies by region, age, and gender, and the estimated number of depressed people is increasing. According to a World Health Organization (WHO) report (World Health Organization, 2022), depression is more prevalent in Southeast Asian and Western metropolitan regions, and it is more prevalent among women than men and among older people than younger people.

Several clinical studies and animal studies have been conducted to understand the pathophysiology of depression. Associations have been identified between depression and reduced levels of monoamines, increased level of blood cortisol, increased levels of inflammatory cytokines, decreased neuroplasticity and neurogenesis-regulating factor, specific gene variants, and epigenetic factors (Malhi and Mann, 2018).

Psychological treatment (e.g., behavioral activation, cognitive behavioral therapy, and problem-solving therapy), antidepressant medication (e.g., selective serotonin reuptake inhibitors), and brain stimulation therapy can be effective means of treating depression. Among them, psychotherapy is typically considered the primary treatment option (WHO, 2000; Segal et al., 2001). Recently, several studies have been conducted using virtual reality (VR) to treat depression as part of a psychological treatment plan, and the reported results were positive (Beevers et al., 2017; Dehn et al., 2018).

VR is a computer-generated simulation of life-like scenes and objects that enables users to immerse themselves in certain surroundings. Using specialized electronics equipped with a head-mounted display (HMD), computer, speakers, and headphones, the user can see, hear, and even feel in a virtual or simulated environment. Over the past few decades, VR has been employed as an effective treatment option for several medical symptoms or psychiatric diseases (Ioannou et al., 2020; Park et al., 2019). Through several case reports, clinical trials, and meta-analyses, beneficial effects of VR exposure therapy (VRET) have been reported for depression, specific phobias (Garcia-Palacios et al., 2002; Wallach and Bar-Zvi, 2007), anxiety disorders (Carl et al., 2019; Opriş al., 2012), posttraumatic distress disorders (McLay et al., 2012), and schizophrenia (Park et al., 2011).

Experience in nature has many benefits for healthy psychological functioning. Various studies have shown that

exposure to natural environments (e.g., walking in outdoor nature areas or even viewing nature images or videos) can reduce stress levels while increasing positive affect (Bratman et al., 2012). Based on these promising findings, several attempts have been undertaken to use VR technology to provide nature experiences for promoting feelings of relaxation and relieving pain, anxiety, or distress in patients undergoing certain medical procedures (Furman et al., 2009; Mosso et al., 2009; Scates et al., 2020). Significant improvements in patient affect have been observed.

To the best of our knowledge, most studies have assessed the impact of VR on depressive symptoms in subjective approaches, such as questionnaires, and few have examined the positive effects of VR on depressive symptomes through blood markers. Therefore, in this study, we explored the impact of a nature experience-based VR on depressive symptoms through subjective assessments (depression questionnaire) and objective measurements (blood markers associated with depressive symptoms).

MATERIALS AND METHODS

Participants

Eighty individuals who lived in the Chungcheongbuk-do area of South Korea were initially screened between May 2023 and July 2023 for this study. All subjects completed an online questionnaire about their depressive symptoms before participating in the study. Inclusion criteria were no history of previous diagnosis, no depression treatment of any type, score higher than 14 on the Korean version of the Beck Depression Inventory (K-BDI)-II, and age between 20 and 50 years. Exclusion criteria were age under 20 years; heavy alcohol use; history of seizures or epilepsy in VR; or use of devices such as a pacemaker, hearing aids, or defibrillator. Subjects older than 50 years were excluded because they are more susceptible to VR sickness than younger users. People who have experienced undesirable symptoms, such as dizziness or headaches, when using an HMD with VR technology were also excluded. Among the 80 individuals who were assessed for eligibility, 65 were excluded because they did not meet our inclusion criteria (n=52), they declined to participate (n=4), or other reasons (n=9). After these exclusions, 15 subjects were finally included. Our study was based on previous research that evaluated the effectiveness of VR for elderly subjects with mild depression (Yang et al., 2017). The flow of participant selection for our study is shown in Fig. 1. All participants provided informed consent, and the study was approved by the Institutional Review Board of Jungwon University (No. 1044297-HR-202303-002-02). This study was registered at the Clinical Research Information Service (CRIS) of the Korea National Institute of Health (NIH), Republic of Korea (KCT0009142).

Study design and procedures

The overall study design and procedures are shown in Fig. 2. In a baseline examination, participants completed a questionnaire about their disease and medication history. Body weight and height were measured. A venous blood sample of 10 mL was obtained to measure depressionrelated blood markers. Following the basic instructions on operation of the VR device (Pico 4 All-in-One VR, China), participants were asked to take the HMD device home and to view the VR content in a comfortable sitting or reclining position for 10 min per day, four times per week, for three weeks. The researchers followed up with the participants by phone once a week to ensure that they were using the VR as prescribed and to check for any discomfort. Three weeks later, participants returned to Jungwon University for a follow-up examination. To minimize the impact of the nonuse period, we scheduled a follow-up visit within one week of the initial use. At the follow-up visit, participants again completed the K-BDI-II questionnaire and had venous blood drawn. After centrifugation of whole blood, the serum was isolated and maintained at -80°C before measurement. To reduce the effect of circadian rhythms, the blood draw times did not differ by more than 3 clock hours at baseline and follow-up visits.

VR device and development of nature experience-based VR content

The VR device consisted of an HMD with a speaker and a pair of haptic motion controllers. The nature experiencebased VR content was developed in collaboration with Gocrates, Inc. (Seoul, Republic of Korea). The VR content included the following in video format: a view of a recreational forest in autumn, a conversation between a monk and a man at a temple, and a man walking quietly near a

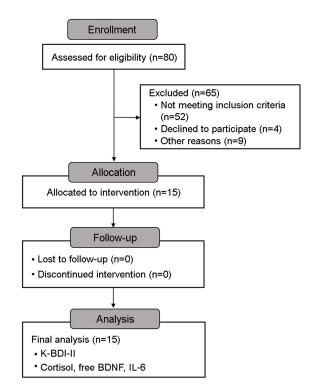


Fig. 1. Selection flow of participants.

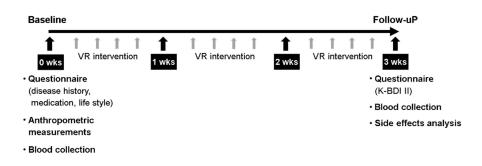


Fig. 2. Overall study design and experimental procedures.

flowing river. The VR contents were obtained with a highquality 360-degree camera, and visual effects were added after editing to create a three-dimensional environment by experts in Dexter Studios, Inc. (Seoul, Republic of Korea).

Measurement of depressive symptoms and free BDNF, cortisol, and IL-6 levels

The level of depressive symptoms was assessed with the 21-item K-BDI-II, which is the Korean translated version of the BDI-II (Steer et al., 1999; Strunk and Lane, 2017). The reliability and validity of the K-BDI-II were demonstrated in a previous study (Sung et al., 2008). To determine the levels of free brain-derived neurotrophic factor (BDNF), cortisol, and interleukin-6 (IL-6), venous blood samples were drawn from the participants before and after VR use. The blood was centrifuged to acquire serum at 3,000 rpm and 4° C for 10 min. Concentrations of these blood markers were determined using a commercial enzyme-linked immunosorbent assay (ELISA) kit (Quantikine ELISA, R&D systems, Minneapolis MN, USA) according to the manufacturer's instructions.

Evaluation of VR sickness symptoms

Cybersickness symptoms of nature experience-based VR were analyzed through interviews at the follow-up visit. Participants were asked to record physical and visual side effects, including general discomfort, fatigue, boredom, drowsiness, headache, dizziness, concentration problems, tired eyes, aching eyes, eyestrain, blurred vision, and difficulties focusing during the VR intervention, as in the Virtual Reality Symptom Questionnaire (VRSQ) (Ames et al., 2005). At the follow-up visits, the side effects were recorded through interviews. Multiple responses were allowed for the sideeffect questions.

Statistical analysis

All data were expressed as mean (SD). The χ^2 test was used for analysis of categorical variables. To compare the values of the questionnaire-based depressive symptoms and blood markers before and after VR intervention, the paired t-test was performed. All statistical analyses were performed using SPSS version 20.0 (SPSS; Chicago, IL, USA), and a P-value less than 0.05 was considered statistically significant.

RESULTS

Baseline characteristics of the study participants

Table 1 presents the baseline characteristics of the study participants. The average age of the participants was the mid-20s. There were slightly more male subjects (60%) than female, and all subjects were current drinkers, not married, and had no history of disease. Non-smokers comprised the

Variables	Values
Participants, n	15
Age (y), mean (SD)	25.7 (6.2)
Gender, <i>n</i> (%)	
Female	6 (40)
Male	9 (60)
Education, n (%)	
< high school	0 (0)
\geq college	15 (100)
Drinker, <i>n</i> (%)	
Past drinker	0 (0)
Current drinker	15 (100)
Smoker, <i>n</i> (%)	
Non-smoker	7 (46.7)
Past smoker	4 (26.7)
Current smoker	4 (26.7)
Marital status, n (%)	
Single	15 (100)
Married	0 (0)
Disease, n (%)	
Yes	0 (0)
No	15 (100)
Medication use, <i>n</i> (%)	
Antidepressant	0 (0)
Antipsychotic	0 (0)
Mood stabilizer	0 (0)
Benzodiazepine	0 (0)
Other psychotropic medication	0 (0)
Sleep duration (min), mean (SD)	408 (114.4)
K-BDI-II score, mean (SD)	25.7 (7.7)

Abbreviations: SD, standard deviation; K-BDI-II, Korean version of the Beck Depression Inventory-II

Depression inventory components	Before, mean (SD)	After, mean (SD)	95% CI	P-value
Sadness	0.9 (0.5)	0.7 (0.6)	-0.03 to 0.43	0.082
Pessimism	1.3 (0.7)	0.9 (0.9)	-0.28 to 0.95	0.265
Past failures	1.1 (0.7)	0.7 (0.8)	0.00 to 0.93	0.048
Loss of pleasure	1.7 (0.5)	0.7 (0.6)	0.53 to 1.47	< 0.001
Guilt	1.4 (0.8)	0.8 (0.6)	0.10 to 1.10	0.023
Feelings of punishment	1.3 (1.0)	0.5 (0.8)	0.10 to 1.50	0.028
Self-loathing	1.4 (0.7)	0.7 (0.7)	0.34 to 1.12	0.001
Self-criticism	1.4 (0.7)	0.7 (1.0)	0.20 to 1.27	0.010
Suicidal thoughts or ideation	0.7 (0.6)	0.2 (0.4)	0.11 to 0.82	0.014
Crying	0.9 (0.9)	0.3 (0.7)	-0.09 to 1.29	0.082
Restlessness	1.2 (0.9)	0.5 (0.7)	0.20 to 0.27	0.010
Loss of interest	1.8 (0.9)	1.0 (0.8)	0.17 to 1.43	0.017
Indecisiveness	1.4 (0.9)	0.7 (0.6)	0.09 to 1.25	0.027
Feelings of worthlessness	1.4 (0.9)	0.7 (0.6)	0.09 to 1.25	0.027
Loss of energy	1.2 (0.8)	0.8 (0.7)	-0.06 to 0.86	0.082
Changes in sleep pattern	1.4 (0.9)	0.7 (0.8)	0.02 to 1.32	0.045
Irritability	1.1 (0.7)	0.4 (0.6)	0.17 to 1.16	0.120
Changes in appetite	1.2 (0.7)	0.6 (0.6)	0.19 to 1.01	0.007
Difficulty concentrating	1.3 (0.7)	0.6 (0.7)	0.24 to 1.22	0.006
Fatigue	1.3 (0.7)	0.6 (0.7)	0.40 to 1.06	< 0.001
Loss of interest in sex	0.7 (0.7)	0.2 (0.4)	0.04 to 0.97	0.068

Table 2. Effects of nature-based VR intervention on individual depression inventory components

Abbreviations: VR, virtual reality; SD, standard deviation; CI, confidence interval

largest proportion (46.7%) of the study sample. None of the study subjects was using psychiatric medication. The average daily sleep duration was 6.8 h. The average K-BDI-II score was 25.7, which indicates moderate depression.

Effects of nature experience-based VR intervention on depressive symptoms

Nature experience-based VR intervention led to an approximately 50% reduction in the depressive symptom score (before 25.7 ± 7.7 vs. after 12.5 ± 8.3 (P<0.001)) (Fig. 3A). We further analyzed individual depression inventory component scores to investigate which aspects of depressive symptoms were improved by our VR therapy (Table 2). Fifteen of the 21 items showed significant improvement after the three-week VR intervention. Of these, loss of pleasure and fatigue experienced the largest improvement (P<0.001).

Table 3. VR sickness symptoms during nature-based VR intervention

Symptoms	Frequency of response (%)
Nausea	3 (20)
Dizziness	2 (10)
Tired eyes	2 (10)
General discomfort	1 (5)
411 1.1 ITD 1.1 1	

Abbreviations: VR, virtual reality

Effects of nature experience-based VR intervention on depression-related blood markers

There were no significant differences in serum levels of cortisol (before 58.4 ± 24.3 vs. after 56.9 ± 15.2), free BDNF (before 3643.9 ± 654.5 vs. after 3067.7 ± 979.3), and IL-6 (before 0.61 ± 2.96 vs. after 1.47 ± 3.14) following VR intervention (Fig. 3B-3D).

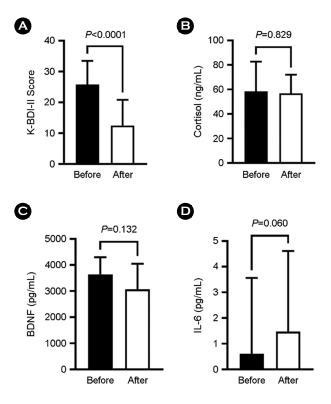


Fig. 3. Comparison of K-BDI-II scores (A) and levels of cortisol (B), BDNF (C), and IL-6 (D) before and after nature experience-based VR intervention.

VR sickness symptoms

Twenty percent of participants (n=3) reported VR sickness symptoms (Table 3). Nausea was the most common VR symptom after viewing nature experience-based VR content. Dizziness (10%) and tired eyes (10%) were also complaints from participants.

DISCUSSION

We found that our nature experience-based VR treatment significantly improved depressive symptoms with a low frequency of VR sickness. However, the levels of depressionrelated blood markers did not decrease by VR intervention, showing a discrepancy between subjective (questionnaire) and objective (blood marker measurements) outcomes. Although the restorative effects of nature can be influenced by a number of factors, including type of contact, duration of exposure, and means of nature experience delivery, the impact is broad and robust (Bratman et al., 2015). According to stress reduction theory, the possible mechanism by which nature experiences induce positive emotions is through parasympathetic nervous system (PNS) activation (Ulrich, 1981), which can reduce stress and autonomic arousal.

The pathophysiology of depression involves multiple metabolic pathways, the immune system, the nervous system, and the hypothalamic-pituitary-adrenal axis. Therefore, the biomarkers related to activation or inhibition of these pathways may be predictors of outcomes in patients with depression (Jani et al., 2015; Strawbridge et al., 2015). BDNF is a protein that plays an important role in synaptic plasticity, neurodevelopment, and maturation of neurotransmitter systems (Carvalho et al., 2008; Martinowich and Lu, 2008; Reichardt, 2006), and serum BDNF level is negatively correlated with the severity of depressive symptoms (Karege et al., 2002). Levels of pro-inflammatory cytokines, such as IL-6, IL-1 β , and TNF- α , are often higher in depressed than in non-depressed subjects (Dowlati et al., 2010; Strawbridge et al., 2017), while antidepressant treatment reduces their levels (Hannestad et al., 2011; Sutcigil et al., 2007).

Contrary to expectation, however, we failed to observe significant reductions of depression-related blood markers by nature experience-based VR intervention, whereas the subjective measures of depressive symptoms were improved. Several possible reasons exist for this discrepancy. First, it may take longer for improvements in depressive symptoms by VR exposure to actually translate into improvements in blood markers. Second, the nature experience-based VR in this study may not be sufficient to induce physiological changes of multiple body systems in terms of components, duration of exposure, or mode of delivery. Third, because only three blood markers were assessed to investigate the effects of our VR system, it is possible that improvements in depressive symptoms that were not reflected by blood markers were overlooked.

Exposure to VR is known to cause various side effects in many people, such as nausea, headache, and eye fatigue (Chen et al., 2015; Ohyama et al., 2007), also known as VR sickness. Participants in our nature experience-based VR complained of several types of VR sickness. A conflict between accommodation and vergence depth cues on stereoscopic displays (Carnegie and Rhee, 2015), display overheating in enclosed spaces, and blue light exposure are important causes of discomfort in VR applications. Nausea and dizziness are the most common symptoms of motion sickness in VR, and our study found similar results. Individual differences exist in susceptibility to VR sickness (Mittelstaedt, 2020), and women are more susceptible to nausea in a VR environment than men. This is supported by the finding that all subjects in our study who complained of nausea were women.

Our study had several limitations. First, we did not include an appropriate matched control group, such as an urban experience-based VR intervention group. Therefore, the possibility of a placebo effect existed. Second, the age range of our participants was $20 \sim 50$ s. Consequently, it was difficult to extrapolate these results to older people. Third, depressive symptoms were evaluated by only the K-BDI-II questionnaire. In addition to BDI-II, several instruments have been widely used to evaluate depressive symptoms in adult populations, such as the Center for Epidemiological Studies Depression Scale (CES-D) (Radloff, 1977) and the Geriatric Depressive Scale (GDS) (Yesavage et al., 1982). However, BDI-II is one of the most widely used self-rating scales for screening of depression and is used to measure the behavioral manifestations and severity of depression. Furthermore, it has many advantages, including its simplicity and rapidity of administration (via questionnaire), high validity and reliability, and applicability to a wide range of ages.

In conclusion, our nature-based VR experience is an effective adjunctive treatment for alleviating depressive symptoms in subjects who have difficulty accessing the real natural environment. Further research with a randomized controlled trial design and a larger number of subjects is needed to confirm the effectiveness of our proposed approach in alleviating depressive symptoms.

ACKNOWLEDGEMENTS

The authors thank Ms. Hee-Jeong Joo, Ji-Yoon Kwak, Da-In Kim for assisting study procedures.

This research was supported by "Regional Innovation Strategy (RIS)" through the National Research Foundation of Korea (NRF) funded by the Ministry of Education (MOE) (2021RIS-001).

CONFLICT OF INTEREST

The authors have no potential conflicts of interest to disclose.

REFERENCES

- Ames SL, Wolffsohn JS, McBrien NA. The development of a symptom questionnaire for assessing virtual reality viewing using a head-mounted display. Optom Vis Sci. 2005. 82: 168-176.
- Bratman GN, Hamilton JP, Daily GC. The impacts of nature experience on human cognitive function and mental health. Ann N Y Acad Sci. 2012. 1249: 118-136.
- Bratman G, Daily G, Levy B, Gross J. The benefits of nature experience: Improved affect and cognition. Landscape and Urban Planning. 2015. 138: 41-50.
- Beevers CG, Pearson R, Hoffman JS, Foulser AA, Shumake J, Meyer B. Effectiveness of an internet intervention (Deprexis) for depression in a united states adult sample: A parallelgroup pragmatic randomized controlled trial. J Consult Clin Psychol. 2017. 85: 367-380.
- Carl E, Stein AT, Levihn-Coon A, Pogue JR, Rothbaum B, Emmelkamp P, Asmundson GJG, Carlbring P, Powers MB. Virtual reality exposure therapy for anxiety and related disorders: A meta-analysis of randomized controlled trials. J Anxiety Disord. 2019. 61: 27-36.
- Carnegie K, Rhee T. Reducing Visual Discomfort with HMDs Using Dynamic Depth of Field. IEEE Comput Graph Appl. 2015. 35: 34-41.
- Carvalho AL, Caldeira MV, Santos SD, Duarte CB. Role of the brain-derived neurotrophic factor at glutamatergic synapses. Br J Pharmacol. 2008. 153(Suppl 1): S310-324.
- Chen W, Chao JG, Chen XW, Wang JK, Tan C. Quantitative orientation preference and susceptibility to space motion sickness simulated in a virtual reality environment. Brain Res Bull. 2015. 113: 17-26.
- Dehn LB, Kater L, Piefke M, Botsch M, Driessen M, Beblo T. Training in a comprehensive everyday-like virtual reality environment compared to computerized cognitive training for patients with depression. Computers in Human Behavior. 2018. 79: 40-52.
- Dowlati Y, Herrmann N, Swardfager W, Liu H, Sham L, Reim EK,

Lanctôt K. A meta-analysis of cytokines in major depression. Biol Psychiatry. 2010. 67: 446-457.

- Furman E, Jasinevicius TR, Bissada NF, Victoroff KZ, Skillicorn R, Buchner M. Virtual reality distraction for pain control during periodontal scaling and root planing procedures. J Am Dent Assoc. 2009. 140: 1508-1516.
- Garcia-Palacios A, Hoffman H, Carlin A, Furness TA, 3rd, Botella C. Virtual reality in the treatment of spider phobia: a controlled study. Behav Res Ther. 2002. 40: 983-993.
- Hannestad J, DellaGioia N, Bloch M. The effect of antidepressant medication treatment on serum levels of inflammatory cytokines: a meta-analysis. Neuropsychopharmacology. 2011. 36: 2452-2459.
- Ioannou A, Papastavrou E, Avraamides MN, Charalambous A. Virtual Reality and Symptoms Management of Anxiety, Depression, Fatigue, and Pain: A Systematic Review. SAGE Open Nurs. 2020. 6: 2377960820936163.
- Jani BD, McLean G, Nicholl BI, Barry SJ, Sattar N, Mair FS, Cavanagh J. Risk assessment and predicting outcomes in patients with depressive symptoms: a review of potential role of peripheral blood based biomarkers. Front Hum Neurosci. 2015. 9: 18.
- Karege F, Perret G, Bondolfi G, Schwald M, Bertschy G, Aubry JM. Decreased serum brain-derived neurotrophic factor levels in major depressed patients. Psychiatry Res. 2002. 109: 143-148.

Malhi GS, Mann JJ. Depression. Lancet. 2018. 392: 2299-2312.

- Martinowich K, Lu B. Interaction between BDNF and serotonin: role in mood disorders. Neuropsychopharmacology. 2008. 33: 73-83.
- McLay RN, Graap K, Spira J, Perlman K, Johnston S, Rothbaum BO, Difede J, Deal W, Oliver D, Baird A, Bordnick PS, Spitalnick J, Pyne JM, Rizzo A. Development and testing of virtual reality exposure therapy for post-traumatic stress disorder in active duty service members who served in Iraq and Afghanistan. Mil Med. 2012. 177: 635-642.
- Mittelstaedt JM. Individual predictors of the susceptibility for motion-related sickness: A systematic review. J Vestib Res. 2020. 30: 165-193.
- Mosso JL, Gorini A, De La Cerda G, Obrador T, Almazan A, Mosso D, Nieto JJ, Riva G. Virtual reality on mobile phones to reduce anxiety in outpatient surgery. Stud Health Technol Inform. 2009. 142: 195-200.
- Ohyama S, Nishiike S, Watanabe H, Matsuoka K, Akizuki H, Takeda N, Harada T. Autonomic responses during motion

sickness induced by virtual reality. Auris Nasus Larynx. 2007. 34: 303-306.

- Opriș D, Pintea S, García-Palacios A, Botella C, Szamosközi Ş, David D. Virtual reality exposure therapy in anxiety disorders: a quantitative meta-analysis. Depress Anxiety. 2012. 29: 85-93.
- Park KM, Ku J, Choi SH, Jang HJ, Park JY, Kim SI, Kim JJ. A virtual reality application in role-plays of social skills training for schizophrenia: a randomized, controlled trial. Psychiatry Res. 2011. 189: 166-172.
- Park MJ, Kim DJ, Lee U, Na EJ, Jeon HJ. A Literature Overview of Virtual Reality (VR) in Treatment of Psychiatric Disorders: Recent Advances and Limitations. Front Psychiatry. 2019. 10: 505.
- Radloff LS. The CES-D Scale: A Self-Report Depression Scale for Research in the General Population. Applied Psychological Measurement. 1977. 1: 385-401.
- Reichardt LF. Neurotrophin-regulated signalling pathways. Philos Trans R Soc Lond B Biol Sci. 2006. 361: 1545-1564.
- Scates D, Dickinson JI, Sullivan K, Cline H, Balaraman R. Using Nature-Inspired Virtual Reality as a Distraction to Reduce Stress and Pain Among Cancer Patients. Environment and Behavior. 2020. 52: 895-918.
- Segal ZV, Whitney DK, Lam RW. Clinical guidelines for the treatment of depressive disorders. III. Psychotherapy. Can J Psychiatry. 2001. 46(Suppl 1): 29s-37s.
- Steer RA, Clark DA, Beck AT, Ranieri WF. Common and specific dimensions of self-reported anxiety and depression: the BDI-II versus the BDI-IA. Behav Res Ther. 1999. 37: 183-190.
- Strawbridge R, Arnone D, Danese A, Papadopoulos A, Herane Vives A, Cleare AJ. Inflammation and clinical response to treatment in depression: A meta-analysis. Eur Neuropsychopharmacol. 2015. 25: 1532-1543.
- Strawbridge R, Young AH, Cleare AJ. Biomarkers for depression: recent insights, current challenges and future prospects. Neuropsychiatr Dis Treat. 2017. 13: 1245-1262.
- Strunk KK, Lane FC. The Beck Depression Inventory, Second Edition (BDI-II): A Cross-Sample Structural Analysis. Measurement and Evaluation in Counseling and Development. 2017. doi: 10.1080/0781756.2017.1318636.
- Sung HM, Kim JB, Park YN, Bai Daiseg, Lee SH, Ahn HN. A study on the reliability and the validity of Korean version of the Beck Depression Inventory-II (BDI-II). J Korean Soc Biol Ther Psychiatry. 2008. 14: 201-212.
- Sutcigil L, Oktenli C, Musabak U, Bozkurt A, Cansever A, Uzun O, Sanisoglu SY, Yesilova Z, Ozmenler N, Ozsahin A, Seugul A.

Pro- and anti-inflammatory cytokine balance in major depression: effect of sertraline therapy. Clin Dev Immunol. 2007. 2007: 76396.

- Ulrich RS. Natural versus urban scenes: Some psychophysiological effects. Environment and Behavior. 1981. 13: 523-556.
- Wallach HS, Bar-Zvi M. Virtual-reality-assisted treatment of flight phobia. Isr J Psychiatry Relat Sci. 2007. 44: 29-32.
- Willner P, Scheel-Krüger J, Belzung C. The neurobiology of depression and antidepressant action. Neurosci Biobehav Rev. 2013. 37: 2331-2371.
- World Health Organization. Depression and other common mental disorders: global health estimates [Internet]. Available at: https:// apps.who.int/iris/handle/10665/254610. Accessed October 14, 2022.
- World Health Organization. Practice guideline for the treatment of patients with major depressive disorder (revision). American Psychiatric Association. Am J Psychiatry. 2000. 157: 1-45.

- Yang JE, Lee TY, Kim JK. The effect of a VR exercise program on falls and depression in the elderly with mild depression in the local community. J Phys Ther Sci. 2017. 29: 2157-2159.
- Yesavage JA, Brink TL, Rose TL, Lum O, Huang V, Adey M, Leirer VO. Development and validation of a geriatric depression screening scale: a preliminary report. J Psychiatr Res. 1982. 17: 37-49.

https://doi.org/10.15616/BSL.2024.30.1.1 **Cite this article as:** Lee DB, Yoo SL, Pyo SS, Kim J, Kim BG, Kim SW, Ko BJ, Yoon DW. Nature Experiencebased Virtual Reality Improves Depressive Symptoms in a Young Population: A Pilot Study. Biomedical Science Letters. 2024. 30: 1-9.